

GRAIN TRADE AUSTRALIA

Section 2 – MAIZE TRADING STANDARDS

2023/24 SEASON

TABLE OF CONTENTS

SECTIO	N 1 INTRODUCTION	2
SECTIO		
5.1	Introduction	
5.2	Sampling	
5.3	Moisture Assessment of Cereals – Fan Forced Oven Reference Method	24
5.4	Moisture Assessment of Cereals – Brabender Oven Reference Method	
5.5	Moisture Assessment of Cereals – NIR	
5.6	Test Weight Assessment - Schopper Chondrometer Reference Method	29
5.7	Test Weight Assessment – Franklin Mark 11 Chondrometer Reference Method	31
5.8	Test Weight Assessment – Kern 222 Chondrometer Reference Method	
5.9	Trash and Screenings Assessment – Reference Method	
5.10	Defective Grains Assessment – Reference Method	
5.11	Contaminants, Foreign Material and Total Admixture Assessment - Reference Metho	od
39		
5.12	Screen Hole Size Compliance Procedure	42
SECTIO		44

SECTION 1 INTRODUCTION

General

Since 1999 Grain Trade Australia has on an annual basis reviewed, produced and published on behalf of industry Maize Trading Standards (Standards) through its Standards Committee (Committee).

In order to provide a consistent message to both domestic industry and international buyers, Grain Trade Australia (GTA) encourages input into development of these Standards. Additionally, we urge industry to use the Standards contained within this Manual as applicable when buying and trading Australian maize.

Considerations to the Standards

This section of the Manual relating to maize has been produced following the annual review by GTA of Standards. There are various sections of this Manual relating to Standards and associated procedures and industry is encouraged to take account of all relevant sections when applying these Standards to maize bought and traded domestically or internationally.

The Grades referred to in this document are a combination of:

- Grades commonly introduced across the country on an annual basis and are generally the same in each State where maize is grown or traded.
- Grades that may not be introduced every season or only introduced in a regional area. These grades may be created for various reasons including to meet the specific quality requirements of a customer, as specific varietal segregations or to deal with specific quality issues with harvested grain in a localised area.

Industry should note the list of Grades in this Manual is not exhaustive.

Variations to Standards

Whilst the information in this Manual is current at time of publication, you will need to monitor the GTA Member Updates, the GTA website (www.graintrade.org.au) and other applicable information to ensure that you are aware of the changes to the Standards and the impact on your own trading arrangements.

Varieties

Any commercially bred maize variety may be grown and be acceptable within each maize grade. There is no list of varieties available within this document.

Timing of Standards Development

The Standards outlined in this Manual are applicable for the entire season of 2023/24. Standards apply to grain assessed as per these Standards from 1 August 2023 to 31 July 2024.

SECTION 2 DEFINITIONS

The following Defect definitions are to be read in conjunction with the images displayed in the GTA Visual Recognition Standards Guide for Grain Commodity Sampling and Assessment located on the GTA website at www.graintrade.org.au. The images in that document display the minimum and/or maximum coverage and attributes of the Defective Grain types as defined in these Standards.

Aflatoxin

Aflatoxins are a group of chemicals produced by certain mould fungi. It includes four different aflatoxins (B1, B2, G1 and G2). All four are produced by *Aspergillus parasiticus*, whereas only B1 & B2 are produced by *Aspergillus flavus*.

These fungi may produce aflatoxin on corn kernels in the field or in storage. The tolerance refers to the total of all Aflatoxins including AFB1, AFB2, AFG1 and AFG2 in ppb.

As Is

In terms of sample assessment, is the representative sample as taken from the load tendered for delivery without any interference to the sample. That is, there has been no cleaning or screening of the sample prior to analysis. The sample may also be referred to as a "dirty" sample.

Bin Burnt

Refer to Heat Damaged.

Broken

Broken maize refers to maize that has a quarter or more of the grain missing from the kernel.

This definition is to be read in conjunction with the photo in the Visual Recognition Standards Guide which depicts the minimum affected standard for a grain to be classified as Broken.

Cereals

In the context of these Standards, cereals refer to wheat, barley, oats, cereal rye, triticale, sorghum, maize and rice.

Cereal Smuts

Cereal Smuts include all smuts on all cereal grains. This includes but is not limited to:

Ball Smut

Are those infected by the spores of the fungus *Tilletia caries*. They have the appearance of pale, plump, slightly oversized grains. These grains are easily crushed between the fingers and contain a mass of black powder (spores) with a distinctive rotten egg smell. This may also be called Stinking Smut or Bunt.

Boil Smut

Boil smut, also called common smut, is caused by the fungus Ustilago maudis.

Chemicals not Approved for Maize

Refers to the following:

- Chemicals used on the growing crop in the State or Territory where the maize was grown in contravention of the label.
- Chemicals used on stored maize in contravention of the label.
- Chemicals not registered for use on maize.
- Maize containing any artificial colouring, pickling compound or marker dye commonly used during crop spraying operations that has stained the maize.
- Maize treated with or contaminated by Carbaryl, Organochloride chemicals, or diatomaceous earth.
- Chemical residues in excess of Australian Commonwealth, State or Territory legal limits (see Maximum Residue Limit and National Residue Survey).

For further information on this topic, refer to the document "Australian Grains Industry Post Harvest Chemical Usage Recommendations and Outturn Tolerances 2023/24" - see GTA website http://www.graintrade.org.au/nwpgp.

Clean Seed Basis

For the purposes of assessment of various defective grains, clean seed includes all maize seed remaining above the screen following the Screening process.

Coloured Grain

Refer to Pickling Compounds or Artificial Colouring.

Contaminants

Contaminants are defined individually in these Standards and consist of the following:

- Aflatoxin
- Boil Smut
- Cereal Ergot
- Chemicals not Approved for Maize
- Chemicals in excess of the MRL
- Coloured Grain
- Earth
- Foreign Seeds
- Fumonisin
- Insects Large
- Insects Small
- Objectionable Material
- Odour
- Pickling Compounds or Artificial Colouring
- Ryegrass Ergot
- Sand
- Smuts
- Snails
- Stones
- Stored Grain Insects and Pea Weevil Live

Contaminants may be referred to as Foreign Material, being all material other than whole or broken seeds of the maize being assessed.

Damaged

Damaged grain refers to Dark Grain, Field Fungi, Heat Damaged or Bin Burnt, Insect Damaged, Silk Cut and Sprouted.

Dark Grain

Dark grains are those that exhibit an obvious dullness. The colour may change to dark brown/orange through to brown and black. Dark grain is included in the definition of Damaged.

Dead, Mouldy or Storage Mould

Dead

Dead grains are those that appear greater than approximately 50% opaque. Grains that are equal to or less than approximately 50% opaque are considered normal grains.

Mouldy

Mouldy grains appear discoloured and visibly affected by mould on the grain surface. The mould may develop during crop growth. The field mould may be difficult to distinguish from Storage Mould.

Star Burst

Star Burst is best identified as spider web like streaks radiating down the kernel from the point of silk attachment. These streaks are corroded channels within the pericarp caused by fungal growth. Air in the channels breaks the transparency of the pericarp so the yellow aleurone beneath cannot be seen. Star Burst is included in the definition of Dead, Mouldy, Storage Mould.

Storage Mould

Storage Mould refers to kernels that appear discoloured and visibly affected by mould. Note that if any odour is detected a nil tolerance applies.

This definition is to be read in conjunction with the photo in the Visual Recognition Standards Guide which depicts the minimum affected standard for a grain to be classified as Dead, Mouldy or Storage Mould.

Defective Grains

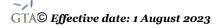
Defective grains refer to maize that has been damaged to some degree, as outlined in these Standards. They include the following:

- Bin Burnt
- Broken
- Damaged
- Dark Grain
- Dead
- Field Fungi
- Fungal Affected (Silk Cut & Starburst)
- Heat Damaged
- Insect Damaged
- Mouldy
- · Pink Stained
- Silk Cut
- Sprouted
- Star Burst
- Storage Mould
- Visibly Chewed grains (rodents)

An individual kernel may only have one defect, being the defect type with the tightest tolerance in the standard.

Earth

Earth is defined as a clod of dirt, being 5mm or less in diameter.



Ergot

Ergot is a purplish black fungal body, which contaminates cereal and ryegrass kernels when they are infected by the fungus *Claviceps purpurea*.

Ryegrass Ergot

Ryegrass ergot is *Claviceps purpurea* infection of ryegrass kernels. Tolerances are defined in terms of overall length in cm when pieces found in the sample are aligned end on end.

Cereal Ergot

Cereal ergot is *Claviceps purpurea* infection of any cereal kernels. Tolerances are defined in terms of the total number of pieces or whole affected kernels of any cereal found in the sample.

Field Fungi

Field Fungi refers to individual kernels where the seed coat is greater than approximately 50 percent discoloured. The visible discolouration of affected grains can vary from dark grey, brown to black in colour.

Field Fungi is included in the definition of Damaged.

This definition is to be read in conjunction with the photo in the Visual Recognition Standards Guide which depicts the minimum affected standard for a grain to be classified as Field Fungi.

Float Index

The Float Index is a useful guide to the density of maize. It is measured as the percentage of grains that float when placed in a solution.

Foreign Material

Refers to material other than whole or broken maize seed in the sample being assessed. Refer also to contaminants.

Foreign Seeds

Foreign Seeds are defined as seeds of any plant, other than the species of crop being tendered for delivery. Foreign Seeds are classified into two broad groups; those with specific tolerances listed in the Standards, and those without. The latter are termed "Small Foreign Seeds".

Seeds with specific tolerances have been categorised into several groups. These are:

Type 1

Colocynth (Citrullus colocynthis)
Double Gees / Spiny Emex / Three Cornered Jack (Emex australis)
Jute (Corchorus olitorius)
Long Head Poppy (Papaver dubium)
Mexican Poppy (Argemone mexicana)
Poppy (Field) (Papaver rhoeas)
Poppy (Horned) (Glaucium flavum)
Wild Poppy (Papaver hybridum)
Parthenium Weed (Parthenium hysterophorus) *
New Zealand Spinach (Tetragonia tetragonoides)

* QLD only. Nil tolerance applies in NSW/VIC/SA

Type 2

Castor Oil Plant (Ricinus communis)

Coriander (Coriandrum sativum)
Crow Garlic/Wild Garlic (Allium vineale)
Darling Pea (Swainsona spp)
Opium Poppy (Papaver somniferum)
Peanut seeds and pods (Arachis hypogaea)
Ragweed (Ambrosia sp)
Rattlepods (Crotalaria sp)
Starburr (Acanthospermum hispidum)
St. Johns Wort (Hypericum perforatum)
Thornapple / False Castor Oil (Datura spp)

Туре за

Bathurst Burr (Xanthium spinosum)
Bellvine (Ipomoea plebeia)
Branched Broomrape (Orobanche ramosa)
Bulls Head / Caltrop / Cats Head (Tribulus terrestris)
Cape Tulip (Homeria spp)
Cottonseed (Gossypium spp)
Dodder (Cuscuta spp)
Noogoora Burr (Xanthium pungens)

Type 3b

Vetch (Commercial) (Vicia spp) Vetch (Tare) (Vicia sativa)

Type 3c

Heliotrope (Blue) (Heliotropium amplexicaule) Heliotrope (Common) (Heliotropium europaeum)

Note included in this Type are tolerances for seeds or pods.

Type 4

Bindweed (Field) (Convolvulus arvensis)
Cutleaf Mignonette seeds (Reseda lutea)
Darnel (Drake Seed) (Lolium temulentum)
Havker Scort / King Island Melilet (Melile

Hexham Scent / King Island Melilot (*Melilotus indicus*) - only acceptable if no tainting odour is present.

Hoary Cress (Cardaria draba) Mintweed (Salvia reflexa)

Nightshades (Solanum spp)

Paddy Melon (Cucumis myriocarpus)

Skeleton Weed (Chondrilla juncea)

Variegated Thistle (Silybum marianum)

Note: Skeleton Weed Flowers (Seed Heads) are included in Foreign Material. Any Cutleaf Mignonette Pods are to be broken open and the seeds counted.

Type 5

Knapweed (Creeping/Russian) (Acroptilon repens) Sesbania Pea (Sesbania cannabina) Paterson's Curse / Salvation Jane (Echium plantagineum)

Type 6

Colombus Grass (Sorghum almum) Johnson Grass (Sorghum halepense) Saffron Thistle (Carthamus lanatus)

Type 7a

Adzuki Beans (Vigna angularis)

Broad Beans (Vicia faba)

Chickpeas (Cicer arietinum)

Cowpea (Vigna unquiculata)

Faba Beans (Vicia faba)

Lentils (Lens culinaris)

Lupin (Lupinus spp)

Medic Pods (Medicago spp)

Peas (Field) (Pisum sativum)

Safflower (Carthamus tinctorius)

Soybean (Glycine max)

Sunflower (Helianthus annuus)

And any other seeds or pods greater than 5mm in diameter. Includes all Onion Weed pods regardless of size.

Type 7b

Barley (2 row) (Hordeum distichon)

Barley (6 row) (Hordeum vulgare)

Bindweed (Australian) (Convolvulus erubescens)

Bindweed (Black) (Polygonum convolvulus)

Brome Grass (Bromus spp)

Carrot Weed (Daucus carota)

Durum (Triticum durum)

Oats (Black or Wild) (Avena fatua) *

Oats (Sand) (Avena strigosa)

Oats (Common) (Avena sativa)

Rice (Oryza sativa)

Rye (Cereal) (Secale cereale)

Ryegrass on Stalk (Lolium spp)

Sorghum (Grain) (Sorghum bicolor)

Triticale (Triticosecale spp)

Turnip Weed Pods (Rapistrum rugosum) - regardless of size.

Wheat (Triticum spp)

Type 7b includes any other Foreign Seeds not specified in Types 1 - 7a or elsewhere in Small Foreign Seeds.

* Individual seeds to be counted if present in a cluster.

Fumonisin

Fumonisins are a group of chemically related mycotoxins, the most common and most toxic called fumonisin B1 (FB1), with FB2 and FB3 common in lower concentrations. There are various *Fusarium spp* known to produce Fumonisin in maize in Australia. The tolerance refers to the total of all Fumonisins including FB1, FB2 and FB3 in ppm.

Genetic Modification

Genetic modification (GM) refers to the use of modern biotechnology techniques to change the genes of a plant such as maize. In relation to Australian maize, all standards stipulate a tolerance of all varieties 99.8% free from genetic modification.

Germination

The tolerance applies to the minimum number of grains in a sample that commence growth (refer also to Sprouted).

Grade

Grade refers to the classification given to the load after it has been sampled and tested and has been classified according to these Standards.

The following lists the more commonly used grades (note this is not a comprehensive list of grades):

Prime Prime Maize

Feed No.1 and Feed No.2 Maize

The Grade into which a load is classified shall be determined by the various physical quality specifications detailed in these Standards.

Gumnut

A gumnut is defined as the woody fruit of trees of the genus Eucalyptus. The tolerance refers to whole or pieces of any size and maturity level.

Heat Damaged

Affected grains appear reddish brown, or in severe cases, blackened. Heat Damaged or Bin Burnt is included in the definition of Damaged.

This definition is to be read in conjunction with the photo in the Visual Recognition Standards Guide which depicts the minimum affected standard for a grain to be classified as Heat Damaged or Bin Burnt.

Hybrid

A hybrid maize variety is defined as the product of a cross between two different varieties or parents of the same maize species.

Insect Damaged

Any visible insect damage penetrating through to the white endosperm is to be classified as defective. Insect Damaged is included in the definition of Damaged.

This definition is to be read in conjunction with the photo in the Visual Recognition Standards Guide which depicts the minimum affected standard for a grain to be classified as Insect Damaged.

Insects - Large and Small

These are insect contaminants of grain that do not cause damage to stored grains. There are separate tolerances for Large and Small Insects. They include but are not restricted to:

Large Insects	Small Insects
Desiantha Weevil (Desiantha spp)	Aphids
Grasshoppers, Locusts	Minute Mould Beetle (Corticaria spp)
Ladybirds	Mites (Acarina spp.)
Pea Weevil (Bruchus pisorum) (dead only)	Stored Grain Insects (dead only)
Sitona Weevil (Sitona spp)	
Wood Bugs	

Tolerances apply to either Live or Dead whole Insects for most species, however, note for Live Pea Weevil and Live Stored Grain Insects, a nil tolerance applies – refer to the definition of Stored Grain Insects.

For all Insects, pieces are included in Foreign Material except for Gritting maize.

Kernel Red Streak

This is not a defect and kernels are considered sound when identified as Kernel Red Streak.

Load

A load is a bulk unit tendered for delivery.

Maize

Maize includes grains of the species Zea mays.

Maximum Residue Limits

Maximum Residue Limits (MRLs) are the maximum amount of a chemical residue or its metabolite that is legally permitted on or in an agricultural commodity. The Australian Pesticides and Veterinary Medicines Authority (APVMA) sets MRLs. These MRLs are set at levels which are not likely to be exceeded if the agricultural or veterinary chemicals are used in accordance with approved label instructions and can be found on the ComLaw website at the following address https://www.legislation.gov.au/Series/F2019L01105

Australian MRLs may differ significantly from those prescribed by foreign countries and the International Codex Alimentarius Commission. Consequently, grain exporters must be aware of MRLs of importing countries and which countries accept Codex MRLs. Foreign country MRLs may be accessed directly from foreign government websites. Industry should always confirm the accuracy of these MRL listings through their own means.

Moisture

This is the amount of water present in the sample as determined by the appropriate analytical method.

N/A

In these Standards means not applicable. That is, no minimum or maximum tolerance exists. The quality parameter may exist at unlimited levels in the sample.

National Residue Survey

The National Residue Survey (NRS) gathers information and supplies chemical residue results on domestic and export grain commodities. The NRS results show Australian grain is of a high quality with respect to residues and contaminants. All grain exporters, container packers, bulk export terminal operators, Bulk Handling Companies and processors are encouraged to actively participate in the NRS grains residue monitoring program. Contravention of an overseas MRL may cause the rejection of cargoes resulting in severe financial cost being incurred and potentially jeopardising Australian grain into that market. Information about the NRS is located at http://www.agriculture.gov.au/ag-farm-food/food/nrs.

Nil

Nil in these Standards means a level of zero in a half litre sample representative of the entire load (or parcel of grain being assessed) and/or not detected in the load or in/on the delivery vessel at any stage of the receival process.

Objectionable Material

Objectionable Material refers to objectionable foreign matter that may or may not be otherwise stated in these Standards which has the ability to degrade the hygiene of maize or become a food safety issue of concern. This includes but is not limited to the following:

Animal Matter

This refers to meat meal, bone meal, poultry offal, meal or any other animal proteins or meals. Animal Material also includes carcasses, excreta, hair and any other animal parts of live or dead animals such as rats and mice.

Stick / Stubble

A Stick / Stubble is defined as ligneous material or crop stubble with dimensions of greater than 3cm in length and 1cm in diameter. Smaller material is classified as Screenings or Foreign Material.

Tainting Agents

A Tainting Agent is any contaminant that imparts a smell or taint to maize. It includes but is not limited to plant parts of *Eucalyptus spp* except for Gumnuts for which a tolerance applies.

Water

The addition of water to grain prior to delivery is a prohibited practice.

Other

This refers to any other commercially unacceptable contaminant such as animal excreta, glass, concrete, fertiliser, metal, stones or other contaminants greater than the tolerance or specifications as allowed in the Standards.

Odour

A commercially unacceptable Odour is defined as a sour, musty or other objectionable odour emanating from the maize which is not natural or normally associated with maize. Odour may be caused by various means which may or may not be physically discernible in the sample being assessed.

Pea Weevil

Pea Weevil refers to all life stages of insects of the species *Bruchus pisorum*.

Note that a separate tolerance applies to Live and Dead Pea Weevils:

Live

• A nil tolerance applies to all live Pea Weevils.

Dead

- Dead Pea Weevil are included in the definition for Insects Large.
- Pieces of Pea Weevils are classified as Foreign Material.

As Pea Weevils are commonly only found inside field pea seeds, it is recommended that a number of field peas present in a load of grain should be broken and assessed for the presence of this insect.

Pickling Compounds or Artificial Colouring

Grains contaminated in this way may be identified by an unnatural surface colour and/or a colour that rubs off. Any grains that are artificially coloured regardless of intensity are defective.

Note: A nil tolerance applies to any pickling compounds, regardless of intensity, coverage or colour.

Pink Stained

This is a grain defect arising from infection by various fungi. The pink discolouration of these grains cannot be rubbed off from the grain surface (refer Pickling Compounds or Artificial Colouring).

Rodent Evidence

Refer to Objectionable Material.

Sand

A grain of Sand is defined as a particle of unconsolidated (loose), rounded to angular rock fragment or mineral grain between 0.06mm and 2.00mm in diameter. Includes Earth or Stones within these dimensions. Smaller material is classified under Foreign Material. Larger material is classified as Earth or Stones.

Screenings

This is the total material passing through a 4.75mm round hole screen after a sample of grain is subjected to the screening process. It includes Small Foreign Seeds.

Silk Cut

Silk Cut is easily identified where the pericarp is split, and the starch appears to be popping out of the kernel. Silk Cut is included in Damaged.

Small Foreign Seeds

These are all small foreign seeds in the screenings which have fallen below the screen during the screening process, except those specifically mentioned in the Foreign Seeds definition. A list of the more common Small Foreign Seeds is below. Note that not all Small Foreign Seeds may be listed.

Common Name	Scientific Name	
Amsinckia	Amsinckia spp	
Australian Phalaris	Phalaris aquatica	
Ball Clover	Trifolium glomeratum	
Bladder Soapwort	Vaccaria hispanica	
Broomrape (clover/common)	Orobanche minor	
Burrweed (Yellow)	Amsinckia spp	
Canary Grass (Australian)	Phalaris aquatica	
Canary Grass (Lesser)	Phalaris minor	
Canary Grass (Wild)	Phalaris canariensis	
Canola	Brassica rapa	
Celery (Slender)	Apium leptophyllum	
Charlock	Sinapis arvensis	
Clover (Ball)	Trifolium glomeratum	
Clover Broomrape (common)	Orobanche minor	
Cockspur (Maltese)	Centaurea melitensis	
Dock	Rumex spp	
Evening Primrose	Oenethera stricta	
Fat Hen	Chenopodium album	
Fescue	Festuca spp	
Hares Ear	Conringia orientalis	
Hedge Mustard	Sisymbrium officinale	
Horehound	Marrubium vulgare	
Juncea Canola	Brassica juncea	
Knotweed	Polygonum aviculare	
Lesser Canary Grass	Phalaris minor	
Lettuce	Lactuca spp	

Common Name	Scientific Name	
Lucerne	Medicago sativa	
Maltese Cockspur	Centaurea melitensis	
Medics	Medicago spp	
Milk Thistle (Seeds)	Sonchus oleraceus	
Mustard (Wild)	Sisymbrium spp	
Mustard (Indian Hedge)	Sisymbrium orientale	
Paradoxa Grass (Seeds)	Phalaris paradoxa	
Peppercress	Lepidium spp	
Phalaris (Australian) (Seeds)	Phalaris aquatica	
Radish (Wild) (Seeds)	Raphanus raphanistrum	
Rapeseed	Brassica rapa	
Ryegrass	Lolium spp	
Sage (Wild)	Salvia verbenaca	
Saltbush	Atriplex spp	
Slender Celery	Apium leptophyllum	
Sorrel	Rumex acetosella	
Sowthistle	Sonchus spp	
Thistle Milk (Seeds)	Sonchus oleraceus	
Turnip (Mediterranean)	Brassica tournefortii	
Turnip (Wild)	Brassica rapa	
Urochloa Grass	Urochloa panicoides	
Verbena	Verbena spp	
Wild Canary Grass	Phalaris canariensis	
Wild Radish (Seeds)	Raphanus raphanistrum	
Wild Sage	Salvia verbenace	
Wild Turnip	Brassica rapa	
Wireweed	Polygonum aviculare	
Yellow Burrweed	Amsinckia spp	

Snails

This refers to whole or substantially whole (more than half) Snail shells or bodies, irrespective of size. These include but are not limited to:

- Common White Snail (Cernuella virgata)
- White Italian Snail (*Theba pisana*)
- Pointed Snail (Cochlicella actua)
- Small Pointed Snail (Cochlicella abarbara)
- Any other snail

Pieces of Snail Shell or bodies that are less than half an entire shell or body are classified under Foreign Material.

Sprouted

Sprouted grains are those in which the covering of the germ is split, and the shoot has broken through the seed coat. Grains that have had the germ knocked off or scalloped out due to header damage are not included. Sprouted is included in the definition of Damaged.

This definition is to be read in conjunction with the photo in the Visual Recognition Standards Guide which depicts the minimum affected standard for a grain to be classified as Sprouted.

Standards

Standards means all the test parameters listed in this Manual. Loads presented for delivery or samples to be assessed under these Standards must be analysed for all the parameters listed in the Standards, unless otherwise specified in individual Storage and Handling Agreements.

Stone

A Stone or gravel is defined as a lump or mass of hard consolidated mineral matter being greater than 2mm in length or diameter. Smaller material is defined as Sand.

Note a maximum weight of 4.0g applies to the total weight of all Stones per 2.5L greater than 2mm in length or diameter.

Stored Grain Insects

These are insects which cause damage to stored grain. The tolerance applies to all life stages of the insect. Note that a separate tolerance exists for dead and live Stored Grain Insects.

Live

• A nil tolerance applies to all live Stored Grain Insects.

Dead

- Dead Stored Grain Insects are included in the definition for Insects Small.
- Pieces of Stored Grain Insects are classified as Foreign Material except for Gritting maize.

Insects include:

Common Name	Scientific Name
Bean Weevil	Acanthoscelides obtectus
Flour mite	Acarus siro
Murky meal caterpillar	Aglossa caprealis
Foreign grain beetle	Ahasverus advena
Lesser mealworm	Alphitobius diaperinus
Pea and bean beetle –	Callosobruchus chinensis
Southern cowpea weevil	
Pea and Bean Weevil – Cowpea weevil	Callosobruchus maculatus
Cowpea weevil	Callosobruchus phaseoli
Dried fruit beetle	Carpophilus dimidiatus
Dried fruit beetle	Carpophilus hemipterus
Dried fruit beetle	Carpophilus ligneus
Dried fruit beetle	Carpophilus obsoletus
Rice Moth	Corcyra cephalonica
Flat Grain Beetle	Cryptolestes spp
White-shouldered house moth	Endrosis sarcitrella
Tropical Warehouse Moth	Ephestia cautella
Cacao moth/warehouse moth	Ephestia elutella
Mediterranean flour moth	Ephestia kuehniella
Broad-horned flour beetle	Gnatocerus cornutus
Tobacco beetle/cigarette beetle	Lasioderma serricorne
Long-headed flour beetle	Latheticus oryzae
Spider beetle black	Mezium affine
Spider beetle	Mezium americanum
Mottled grain moth	Nemapogon granella

Common Name	Scientific Name
Merchant grain beetle	Oryzaephilus mercator
Saw Tooth Grain Beetle	Oryzaephilus surinamensis
Small-eyed flour beetle	Palorus ratzeburgi
Depressed flour beetle	Palorus subdepressus
Indian Meal Moth	Plodia interpunctella
Psocids/Book lice	Psocoptera sp
White-marked spider beetle	Ptinus fur
Australian spider beetle	Ptinus tectus
Meal moth	Pyralis farinalis
Lesser Grain Borer	Rhyzopertha dominica
Granary Weevil	Sitophilus granarius
Rice Weevil	Sitophilus oryzae
Maize Weevil	Sitophilus zeamais
Angoumois Grain Moth	Sitrotroga cerealella
Yellow mealworm	Tenebrio molitor
Dark mealworm	Tenebrio obscurus
Cadelle	Tenebroides mauritanicus
Rust-red Flour Beetle	Tribolium castaneum
Confused Flour Beetle	Tribolium confusum
Warehouse Beetle	Trogoderma variable
Hairy fungus beetle	Typhaea stercorea

Temperature - Maximum

The maximum temperature of grain tendered for delivery when sourced direct from a grain dryer is 35°C for all Grades.

Test Weight

Test Weight is a measure of the density of grain.

Total Admixture

Total Admixture is the total of Foreign Material, Screenings and Trash in the sample. Note that separate tolerances also exist for these three quality parameters.

Trash

This consists of chaff, backbone, seedpods and other light material which remains above the 4.75mm screen after a sample of grain is subjected to the screening process. It excludes contaminants for which tolerances have been stated in these Standards.

Chaff is defined as the protective material surrounding the mature seed prior to thrashing or harvesting. Backbone is the material to which seeds are attached to the plant stem.

Visual Recognition Standards Guide

The Visual Recognition Standards Guide (VRSG) for Maize contains a range of photographs and illustrations to supplement the maize Standards as outlined in this booklet. The most recent VRSG for Maize was released in August 2023.

The Defective Grain definitions listed in this Standards Booklet are to be read in conjunction with the images displayed in the VRSG. The images in that document display the minimum and/or maximum coverage and attributes of the Defective Grain types as defined in these Standards.

If a grain defect does not meet the physical attributes depicted in the photograph in the VRSG, it is to be assessed as sound. Unless otherwise stated, the grain defect may only appear on one side. That is, the photographs depict the minimum to be assessed as defective, and only needs to be present on one side (unless otherwise stated).

SECTION 3 GRAIN QUALITY STANDARDS

The following tables represent the grades of maize as defined in this Manual.

To fully understand and accurately implement the maize Standards, reference should be made to other relevant sections in this Manual, including:

- Definitions
- Varietal Master List
- Methods & Procedures
- Reference Materials such as the Visual Recognition Standards Guide

Other sections of the GTA Standards Manual should also be perused for general guidance on activities associated with implementation of these Standards.

As stated previously, the following Standards are applicable at the time of publishing of this Manual. Variations and new Grades may exist, and industry is encouraged to keep updated with changes via reviewing the GTA website and other relevant industry information sources.

	PRIME MAIZE 1 August 2023	Standard Reference No. Season:	CSG-41 2023/24	
PARAMETER	SPECIFICATION	COMMENT / VARIATION		
Description	n/a	Hybrids 99.8% free from genetic modification	<u> </u>	
Moisture Max (%)	14.0	Trybhad do.d /a free from general modification		
Test Weight Min (kg/hl)	72.0			
Total Admixture Max (% by wt)	5.0	Total of Foreign Material, Screenings and Tra	ash	
Foreign Material Max (% by wt)	3.0	All matter other than maize	<u>~~~</u>	
Screenings Max (% by wt)	2.0	All matter passing through a 4.75mm round I	hole screen – 40 shakes	
Trash Max (% by wt)	2.0	Chaff and other Trash retained above a 4.75 following the Screenings process		
DEFECTIVE GRAINS Max (%	by weight, 200 gram samp			
Broken	8.0			
Damaged	3.0	Includes Dark Grain, Field Fungi, Heat Damaged Silk Cut and Sprouted		
Dead, Mouldy or Storage Mould	3.0	Includes Starburst and Storage Mould. Dead are th 50% opaque.	lose that appear > approximately	
Pink Stained (entire load)	Nil	Various fungi that cause pink staining		
FOREIGN SEED CONTAMI	NANTS Max (count of s	seeds in total per half litre unless otherw	ise stated)	
Type 1(individual seeds)	8	Colocynth, Double Gee/Spiny Emex/Three Corr Poppy, Mexican Poppy, Field Poppy, Horne Zealand Spinach, Parthenium Weed (Qld only)		
Type 2	Nil	Castor Oil Plant, Coriander, Crow Garlic/Wild Poppy, Parthenium Weed (NSW/VIC/SA), Pea Rattlepods, Starburr, St. John's Wort, Thornapp	nut seeds or pods, Ragweed ble/False Castor Oil	
Type 3 (a)	2	Bathurst Burr, Bellvine, Branched Broomrape, E Cape Tulip, Cottonseed, Dodder, Noogoora Bu		
Type 3 (b)	4	Vetch (Blue/Tare), Vetch (Commercial)		
Type 3 (c)	2 pods/ 8 seeds	Heliotrope (Blue), Heliotrope (Common)		
Type 4	20	Bindweed (Field), Cutleaf Mignonette seeds, Damel, Hexham Scent (Hexhan Scent is only acceptable if no tainting odour is present) or King Island Melilo Hoary Cress, Mintweed, Nightshades, Paddy Melon, Skeleton Weed Variegated Thistle		
Type 5	40	Knapweed (Creeping/Russian), Patterson's Cupea	urse/Salvation Jane, Sesbania	
Type 6	10	Saffron Thistle, Johnson Grass, Colombus Gras	SS	
Type 7 (a)	10	Adzuki Beans, Broad Beans, Chickpeas, Cowpea, Faba Beans, Lentils, L Peas (Field), Medic Pods, Safflower, Soybean, Sunflower and any other s or pods greater than 5mm in diameter. Includes Onion Weed Pods regard of size		
Type 7 (b)	10	Barley, Bindweed (Australian), Bindweed (Black), Brome Grass, Carrot Weed Wheat, Durum, Oats (Black), Oats (Sand), Oats (Wild), Oats (Common), Ricce Rye (Cereal), Ryegrass on Stalk, Sorghum (Forage), Sorghum (Grain), Triticale, Turnip Weed Pods and any other weed seeds not specified in Type 1-7(a) or SFS		
Small Foreign Seeds (% by wt)	0.5	All foreign seeds not specified in Types 1-7(k screen during the Screenings process	b) that fall below the 4.75mm	
OTHER CONTAMINANTS Max	(count per half litre, unles			
Smut – Boil (% by weight)	1.0	Smut caused by <i>Ustilago maydis</i>		
Smut – All Others (entire load)	Nil	Includes Ball Smut, Gall Smut and all Smut other	er than Boil Smut	
Ergot – Ryegrass (length in cm)	0.5	Length of all pieces present aligned end on end		
Ergot – Cereal (entire load)	Nil	Whole or pieces of Cereal Ergot		
Aflatoxin – Total ppb	15	Total Aflatoxin including (AFB1+AFB2+AFG1 +	AFG2)	
Fumonisin – Total ppm	4ppm	Total Fumonisin including (FB1 + FB2 + FB3)		
Stored Grain insects & Pea Weevils Live (entire load)	s – Nil	All life stages		
Insects – Large, Dead or Alive	3	Includes Rutherglen bugs, ladybirds, grasshoppers/locusts, sitona weevils wood bugs & pea weevil (dead only)		
Insects – Small, Dead or Alive	10	Includes all species of aphid, mites & stored gra	ain insects (dead only)	
Snails	2	Dead or alive		
Earth	3	Pieces of Earth, maximum 5mm in diameter ea	ch	
Sand	20	Individual grains of sand		
Stones (g per 2.5L)	4.0	Maximum total weight of all Stones per 2.5L	y lovol	
Gumnut (count per 2.5L) Maximum Temperature (°c)	1 35	Whole or pieces of gumnut of any size and maturity level		
Maximum Temperature (°c) Objectionable Material (entire load)		Grain temperature ex grain dryer Stick/Stubble, glass, concrete, or any other compositions and learned and learne	nmercially unacceptable	
Pickling Compounds and Coloured	Nil	contaminant, smell or taste Pickled grain, dyed grain		
Grain (entire load) Odour (entire load)	Nil	Grain which has any commercially objectionable	e foreign odour due to tainting	
Chemicals Not Approved for Maize		agents or improper storage causing odour Residues of any chemical compound not appro	ved for Maize, used in	
(entire load)	Nil	contravention of the labelled instructions or che		

•	ED No.1 MAIZE ugust 2023	Standard Reference No. CSG-42 Season: 2023/24
PARAMETER	SPECIFICATION	COMMENT / VARIATION
Description	n/a	Hybrids 99.8% free from genetic modification
Moisture Max (%)	14.0	
Test Weight Min (kg/hl)	70.0	
Total Admixture Max (% by wt)	8.0	Total of Foreign Material, Screenings and Trash
Foreign Material Max (% by wt)	5.0	All matter other than maize
Screenings Max (% by wt)	5.0	All matter passing through a 4.75mm round hole screen – 40 shakes
Trash Max (% by wt)	4.0	Chaff and other Trash retained above a 4.75mm round hole screen following the Screenings process
DEFECTIVE GRAINS Max (% by	/ weight, 200 gram sam	· · · · · · · · · · · · · · · · · · ·
Broken	10.0	
Damaged	5.0	Includes Dark Grain, Field Fungi, Heat Damaged or Bin Burnt, Insect Damaged, Silk Cut and Sprouted
Dead, Mouldy or Storage Mould	5.0	Includes Star Burst and Storage Mould. Dead are those that appear > approximately 50% opaque.
Pink Stained (entire load)	Nil	Various fungi that cause pink staining
FOREIGN SEED CONTAMINAN	TS Max (count of seeds	s in total per half litre unless otherwise stated)
Type 1(individual seeds)	8	Colocynth, Double Gee/Spiny Emex/Three Cornered Jack, Jute, Long Headed Poppy, Mexican Poppy, Field Poppy, Horned Poppy, Wild Poppy, New
Type 2	Nil	Zealand Spinach, Parthenium Weed (Qld only) Castor Oil Plant, Coriander, Crow Garlic/Wild Garlic, Darling Pea, Opium Poppy, Parthenium Weed (NSW/VIC/SA), Peanut seeds or pods, Ragweed, Rattlepods, Starburr, St. John's Wort, Thornapple/False Castor Oil
Type 3 (a)	2	Bathurst Burr, Bellvine, Branched Broomrape, Bulls Head/Caltrop/Cats Head, Cape Tulip, Cottonseed, Dodder, Noogoora Burr
Type 3 (b)	4	Vetch (Blue/Tare), Vetch (Commercial)
Type 3 (c)	2 pods / 8 seeds	Heliotrope (Blue), Heliotrope (Common)
Type 4	20	Bindweed (Field), Cutleaf Mignonette seeds, Damel, Hexham Scent (Hexham Scent is only acceptable if no tainting odour is present) or King Island Melilot, Hoary Cress, Mintweed, Nightshades, Paddy Melon, Skeleton Weed, Variegated Thistle
Type 5	40	Knapweed (Creeping/Russian), Patterson's Curse/Salvation Jane, Sesbania pea
Type 6	10	Saffron Thistle, Johnson Grass, Colombus Grass
Type 7 (a)	50	Adzuki Beans, Broad Beans, Chickpeas, Cowpea, Faba Beans, Lentils, Lupin, Peas (Field), Medic Pods, Safflower, Soybean, Sunflower and any other seeds or pods greater than 5mm in diameter. Includes Onion Weed Pods regardless of size
Type 7 (b)	50	Barley, Bindweed (Australian), Bindweed (Black), Brome Grass, Carrot Weed, Wheat, Durum, Oats (Black), Oats (Sand), Oats (Wild), Oats (Common), Rice, Rye (Cereal), Ryegrass on Stalk, Sorghum (Forage), Sorghum (Grain), Triticale, Turnip Weed Pods and any other weed seeds not specified in Types 1-7(a) or SFS
Small Foreign Seeds (% by wt)	1.6	All foreign seeds not specified in Types 1-7(b) that fall below the 4.75mm screen during the Screenings process
OTHER CONTAMINANTS Max (count per half litre, unl	
Smut – Boil (% by weight)	3.0	Smut caused by Ustilago maydis
Smut – All Others (entire load)	Nil	Includes Ball Smut, Gall Smut and all Smut other than Boil Smut
Ergot – Ryegrass (length in cm)	0.5	Length of all pieces present aligned end on end
Ergot – Cereal (entire load)	Nil	Whole or pieces of Cereal Ergot
Aflatoxin - Total ppb Fumonisin – Total ppm	20 10	Total Aflatoxin including (AFB1+AFB2+AFG1 +AFG2) Total Fumonisin including (FB1 + FB2 + FB3)
Stored Grain insects & Pea Weevils - Live (entire load)		All life stages
Insects – Large, Dead or Alive	3	Includes Rutherglen bugs, ladybirds, grasshoppers/locusts, sitona weevils, wood bugs & pea weevil (dead only)
Insects – Small, Dead or Alive	10	Includes all species of aphid, mites & stored grain insects (dead only)
Snails	2	Dead or alive
Earth	3	Pieces of Earth, maximum 5mm in diameter each
Sand	50	Individual grains of sand
Stones (g per 2.5L)	4.0	Maximum total weight of all Stones per 2.5L
Gumnut (count per 2.5L) Maximum Temperature (°c)	35	Whole or pieces of gumnut of any size and maturity level Grain temperature ex grain dryer
Objectionable Material (entire load)	Nil	Stick/Stubble, glass, concrete, or any other commercially unacceptable contaminant, smell or taste
Pickling Compounds & Coloured Grain (entire load)	Nil	Pickled grain, dyed grain
Odour (entire load)	Nil	Grain which has any commercially objectionable foreign odour due to tainting agents or improper storage causing odour
Chemicals Not Approved for Maize (entire load)	Nil	Residues of any chemical compound not approved for Maize, used in contravention of the labelled instructions or chemicals in excess of the MRL

	EED No.2 MAIZE August 2023	Standard Reference No. CSG-43 Season: 2023/24	
PARAMETER	SPECIFICATION	COMMENT / VARIATION	
Description	n/a	Hybrids 99.8% free from genetic modification	
Moisture Max (%)	14.0	Trybride 66.678 from genetic medinedation	
Test Weight Min (kg/hl)	67.0		
Total Admixture Max (% by wt)	8.0	Total of Foreign Material, Screenings and Trash	
Foreign Material Max (% by wt)	5.0	All matter other than maize	
Screenings Max (% by wt)	5.0	All matter passing through a 4.75mm round hole screen – 40 shakes	
Trash Max (% by wt)	4.0	Chaff and other Trash retained above a 4.75mm round hole screen following the Screenings process	
DEFECTIVE GRAINS Max (% b	y weight, 200 gram sam	nple, unless otherwise stated)	
Broken	10.0		
Damaged	5.0	Includes Dark Grain, Field Fungi, Heat Damaged or Bin Burnt, Insect Damaged, Silk Cut and Sprouted	
Dead, Mouldy or Storage Mould	7.0	Includes Star Burst and Storage Mould. Dead are those that appear > approximately 50% opaque.	
Pink Stained (entire load)	Nil	Various fungi that cause pink staining	
FOREIGN SEED CONTAMINAL	NTS Max (count of seed	s in total per half litre unless otherwise stated)	
Type 1(individual seeds)	8	Colocynth, Double Gee/Spiny Emex/Three Cornered Jack, Jute, Long Headed Poppy, Mexican Poppy, Field Poppy, Horned Poppy, Wild Poppy, New Zealand Spinach, Parthenium Weed (Qld only)	
Type 2	Nil	Castor Oil Plant, Coriander, Crow Garlic/Wild Garlic, Darling Pea, Opium Poppy, Parthenium Weed (NSW/VIC/SA), Peanut seeds or pods, Ragweed, Rattlepods, Starburr, St. John's Wort, Thornapple/False Castor Oil	
Type 3 (a)	2	Bathurst Burr, Bellvine, Branched Broomrape, Bulls Head/Caltrop/Cats Head, Cape Tulip, Cottonseed, Dodder, Noogoora Burr	
Type 3 (b)	4	Vetch (Blue/Tare), Vetch (Commercial)	
Type 3 (c)	2 pods / 8 seeds	Heliotrope (Blue), Heliotrope (Common)	
Type 3 (c)	2 pous / 8 seeus		
Type 4	20	Bindweed (Field), Cutleaf Mignonette seeds, Damel, Hexham Scent (Hexham Scent is only acceptable if no tainting odour is present) or King Island Melilot Hoary Cress, Mintweed, Nightshades, Paddy Melon, Skeleton Weed Variegated Thistle	
Type 5	40	Knapweed (Creeping/Russian), Patterson's Curse/Salvation Jane, Sesbania pea	
Type 6	10	Saffron Thistle, Johnson Grass, Colombus Grass	
Type 7 (a)	50	Adzuki Beans, Broad Beans, Chickpeas, Cowpea, Faba Beans, Lentils, Lupi Peas (Field), Medic Pods, Safflower, Soybean, Sunflower and any other see or pods greater than 5mm in diameter. Includes Onion Weed Pods regardle of size	
Type 7 (b)	100	Barley, Bindweed (Australian), Bindweed (Black), Brome Grass, Carrot Weed, Wheat, Durum, Oats (Black), Oats (Sand), Oats (Wild), Oats (Common), Rice, Rye (Cereal), Ryegrass on Stalk, Sorghum (Forage), Sorghum (Grain), Triticale, Turnip Weed Pods and any other weed seeds not specified in Types 1-7(a) or SFS	
Small Foreign Seeds (% by wt)	1.6	All foreign seeds not specified in Types 1-7(b) that fall below the 4.75mm screen during the Screenings process	
OTHER CONTAMINANTS Max (co	unt per half litre unless of		
•			
Smut – Boil (% by weight)	5.0	Smut caused by Ustilago maydis	
Smut – All Others (entire load)	Nil	Includes Ball Smut, Gall Smut and all Smut except Boil Smut	
Ergot – Ryegrass (length in cm)	0.5	Length of all pieces present aligned end on end	
Ergot – Cereal (entire load)	Nil	Whole or pieces of Cereal Ergot Total Aflatoxin including (AFB1+AFB2+AFG1 +AFG2)	
Aflatoxin - Total ppb	80		
Aflatoxin B1- ppb	20 40	Aflatoxin B1 only	
Fumonisin – Total ppm Stored Grain insects & Pea Weevils Live (entire load)		Total Fumonisin including (FB1 + FB2 + FB3) All life stages	
Insects – Large, Dead or Alive	3	Includes Rutherglen bugs, ladybirds, grasshoppers/locusts, sitona weevils,	
Insects – Small, Dead or Alive	10	wood bugs & pea weevil (dead only) Includes all species of aphid, mites & stored grain insects (dead only)	
Snails	2	Dead or alive	
Earth	3	Pieces of Earth, maximum 5mm in diameter each	
Sand	50	Individual grains of sand	
	4.0	Maximum total weight of all Stones per 2.5L	
Stones (g per 2.5L) Gumnut (count per 2.5L)	4.0	Whole or pieces of gumnut of any size and maturity level	
Maximum Temperature (°c)	35	Grain temperature ex grain dryer	
Objectionable Material (entire load)	Nil	Stick/Stubble, glass, concrete, or any other commercially unacceptable contaminant, smell or taste	
Pickling Compounds & Coloured Grain (entire load)	Nil	Pickled grain, dyed grain	
Odour (entire load)	Nil	Grain which has any commercially objectionable foreign odour due to tainting agents or improper storage causing odour	
Chemicals Not Approved for Maize (entire load)	Nil	Residues of any chemical compound not approved for Maize, used in contravention of the labelled instructions or chemicals in excess of the MRL	

SECTION 4 VARIETAL CLASSIFICATION

A number of varieties are able to be used for multiple purposes, including for:

- Starch
- Processing
- Feed
- Silage

Varietal Restrictions are only applicable according to processors specifications or contract terms.

SECTION 5 METHODS & PROCEDURES

5.1 Introduction

The following section details methods and procedures to be used for the assessment of various quality parameters as outlined in this Manual.

The methods outlined are either Reference Methods or Field Assessment Methods. Field Assessment Methods are included as a guide to industry where Reference Methods may not be able to be implemented. Note that Field Assessment Methods must equate to the Reference Method for the applicable test method.

In all instances of disputes, test results produced by trade-certified equipment take precedence over non-trade certified equipment and methods. Where the dispute involves only non trade-certified equipment or test methods, the reference method takes precedence over the field assessment method.

Depending on the test to be conducted, variations may exist due to equipment used.

Procedures outlined are a guide for industry. Industry is free to develop their own Operational Procedures for each test and activity based on their own circumstances. At all times industry use of apparatus outlined in this Standard must comply with the manufacturers' recommendations for occupational health and safety and training.

5.2 Sampling

5.2.1 Definitions

This is the standard procedure used to draw a sample of the commodity from a bulk unit tendered for delivery to enable tests to be conducted on the commodity for the purposes of determining its quality.

- A <u>primary sample</u> is an individual probed sample taken from the lot presented for sampling.
- A <u>composite sample</u> is the combined primary samples taken from the lot to be sampled and is representative of the entire lot.
- A <u>sub sample</u> is the sample taken from the mixed composite sample for the purposes of conducting quality tests and is representative of the entire lot.

5.2.2 Scope

Maize is traded on the basis of quality tests conducted on lots of maize presented for sale or delivery to end users. Obtaining representative samples is critical to ensuring test results reflect the true quality of these lots.

This procedure is applicable to all cereal grains, pulses and oilseeds.

5.2.3 Apparatus

- Manual sampling probe (double tube compartment probe, one inside the other, equipped with spiralled ports that open sequentially from bottom to top).
- Vacuum or pneumatic probe (an alternative to the manual sampling probe and consisting of a hand held or remotely controlled probe which retrieves grain through the use of a vacuum or other air movement system).
- Mixing bucket (including other associated equipment such as mini-auger suitable for mixing sample, optional).
- Sample dividing apparatus (optional).

5.2.4 Reagents

Not Applicable.

5.2.5 Procedure

Sample Collection guidelines for collecting a representative sample

- The surface of the grain should be fully exposed prior to sampling to allow for effective visual inspection. At this point, the load should be scanned for any defects or contaminants.
- The probe to be used should be of a sufficient length in order to obtain a sample from as close as possible to the bottom of truck.

- A primary sample must be drawn for assessment by thrusting the sampling probe as vertically and as deep as possible into the load.
- At least one probe must be taken from the front, middle and rear of each bulk unit.
- If more than one unit is delivered, samples must be drawn from each bulk unit as described above.
- If the bulk units are of visibly different quality, or if required at the Receival Agents discretion, different samples and grade classification may be undertaken for each separate bulk unit.
- If the declared varietal composition or paddock where the grain was grown is different for each unit tendered for delivery, or more than one variety is commingled in each delivery unit, then a separate assessment of each unit must be conducted.
- Each primary (probed) sample must consist of at least one litre of grain.
- A composite sample from each load tendered for delivery shall consist of the following minimum quantities and number of probes:

Load Size	Sample Size (minimum)	
10 tonnes or less	3 litres	
Over 10 tonnes up to 20 tonnes	4 litres	
Over 20 tonnes up to 30 tonnes	5 litres	
Over 30 tonnes up to 40 tonnes	6 litres	
Over 40 tonnes up to 50 tonnes	7 litres	
Over 50 tonnes up to 60 tonnes	8 litres	
Over 60 tonnes up to 70 tonnes	9 litres	
Over 70 tonnes up to 80 tonnes	10 litres	

Note – in the above table the sample size reflects the number of probe samples. For example, 4 litres equates to 4 probe samples.

Sample Mixing

- The primary samples in each probe must be collected together and thoroughly mixed in a suitable container using a mechanical device where appropriate, to form the composite sample.
- Sub samples should be drawn from the composite sample either by hand or through the use of a suitable sample dividing apparatus.

Sample Analysis

- The sub sample should then be analysed for all of the quality parameters specified in these Standards or in the Receival Agent's agreement with the buyer concerned if different from these Standards.
- Results should be entered on the Receival Agents sample receipt.

5.2.6 References

Sampling of Wheat and other Grains - AACC Method 64-70A

5.3 Moisture Assessment of Cereals - Fan Forced Oven Reference Method

5.3.1 Definitions

This is the fan forced reference method specified in National Measurement Institute legislation to be used to determine the moisture content of grain samples as loss in weight when subjected to heating.

5.3.2 Scope

This is applicable to all cereals when being tested for moisture content under laboratory conditions.

5.3.3 Apparatus

- Laboratory Mill
- Forced Draft Oven capable of being maintained at 130°C +/- 1°C
- Aluminium moisture dishes, 50 55 by 15 20mm with tight fitting covers
- Desiccator
- Electronic balance capable of weighing up to 100g to 4 decimal places

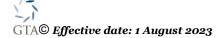
5.3.4 Reagents

Not applicable

5.3.5 Procedure

- Grind a 30-40g whole grain sample in a suitable mill (Perten 3303, Tecator, Cemotec or similar). Sample to be "as is".
- Mix thoroughly and transfer 2 to 3g portions to each of 2 or more tared moisture dishes
- Cover and weight the dishes immediately
- Subtract tare weights and record weight of sample
- Clean mill between samples
- Uncover the dishes and place them in pre heated oven (130°C) and place covers under the dishes. Evenly distribute the dishes within the oven
- Close oven door and allow temperature to stabilise and then heat for exactly 60 minutes
- Remove the dishes, quickly replace the lids and place in the desiccator
- Weigh the dishes after they reach room temperature
- Determine loss in weight as moisture as per the following equation:

% Moisture =
$$\frac{\text{Wtp} - (\text{Wdry} - \text{Wdish})}{\text{Wtp}}$$
 X 100



Where

Wtp is the weight of the test portion before oven drying Wdry is the weight of the dish, lid and test portion after oven drying Wdish is the weight of the empty oven moisture dish and lid

Report result to the nearest 0.1%.

If duplicates differ by more than 0.2%, repeat the determination, otherwise, report the average of the duplicates.

5.3.6 References

- Moisture Air Oven Methods AACC Method 44-15.02
- NMI M 8 Pattern Approval Specifications for Protein Measuring Instruments for Grain
- NMI V10 Uniform Test Procedures for the Verification, Certification and In Service Inspection of Protein Instruments for Grain

5.4 Moisture Assessment of Cereals - Brabender Oven Reference Method

5.4.1 Definitions

This is the Brabender Oven reference method used to determine the moisture content of grain samples as loss in weight when subjected to heating.

5.4.2 Scope

This is applicable to all cereals when being tested for moisture content.

5.4.3 Apparatus

- Mill A low moisture loss mill must be used as significant levels of heat can be generated. The mill of choice is the Falling Number 3303 mill (a Wiley using a 20 mesh screen). The Falling Number Mill 3303 is used with the setting Wheat 0.
- Electronic balance accuracy = 0.001g (or better)
- Aluminium dishes these dishes must be kept clean and weigh 11.500 + 0.005g
- Vial with well sealing screw to lid. Currently a small yellow top polyethylene container with polypropylene lid is used. Samples must be prepared and used within 24hrs.

5.4.4 Reagents

Not Applicable

5.4.5 Procedure

- Grind approx 50g of sample in accordance with relevant mill manual. Mix sample well and replace into original sample vial tightly sealing the lid. Sample must be prepared and used on the same day or prepared on the evening before.
- Make sure the dishes are clean and are resting on a clean surface (wipe with tissue). Tare the first dish and also subsequent dishes used but note the weight before taring if weight varies from 11.500 or tare varies by +/- 0.010g from tare. Recheck weight of dish to ensure within 11.500 +/- 0.005g. Dishes must also be checked before and after the season to ensure they are correct.
- Weigh out accurately 10.000 +/- 0.001g of the ground sample into an Aluminium dish. Then shake dish to obtain an even layer of sample.
- Take the weighed samples and place into the oven which has been previously switched on and heated to 130 °C. Place the dishes in the oven noting the number of the dish and its position number (1 through 9). There are ten positions in the oven (the tenth place is taken up by an empty dish for calibration purposes).
- When the oven has been loaded note the time or set a countdown timer to 60 mins once the required temperature is reached. Usually for 130°C the oven takes 10 15 minutes to reach the required temperature.
- When one hour has elapsed, standardise the instrument by selecting the empty dish and placing 9g in weights in the small platform between the 3 prongs on the balance and

- adjust the scale to 10.0 with the standard swinging freely. Moisture can then be read off for each sample in turn.
- Read the samples in the dishes consecutively recording results in the relevant worksheet.

NOTE:

- When switching the oven on make sure that the Brabender oven is level (use bubble level).
- All results are a direct reading of % w/w water.
- The minimum heating time must be adhered to (1 hour) but heating over the hour will not affect the results (up to 2 hours).
- If only a few grams of sample are available see the manufacturers hand book for the technique to be adopted.
- The weight of Aluminium dishes is to be checked at 6 monthly intervals to ensure they are within 11.500 +/-0.005g. If they are underweight they are to be discarded and replacements purchased. Do not add weight to the dish i.e., solder etc as this will breakdown over time or fall off. If they are overweight they may be cleaned with warm water and neutral detergent. Under no circumstances use abrasive or corrosive chemicals as this will lead to the dish being underweight.

5.4.6 References

- Moisture Air Oven Methods AACC Method 44-15.02
- NMI M 8 Pattern Approval Specifications for Protein Measuring Instruments for Grain
- NMI V10 Uniform Test Procedures for the Verification, Certification and In Service Inspection
 of Protein Instruments for Grain

5.5 Moisture Assessment of Cereals - NIR

5.5.1 Definitions

This describes the NIR method for determination of moisture in cereal grains.

5.5.2 Scope

This procedure is applicable to all cereal grains.

5.5.3 Reagents

Not applicable.

5.5.4 Apparatus

NIR instrument approved for use for trade purposes under the conditions currently being developed by the National Measurement Institute.

5.5.5 Method

Sample to be "as is".

Individual manufacturer instructions and procedures should be followed for operation and maintenance of NIR instruments used to determine grain moisture.

Report result to the nearest 0.1%.

5.5.6 References

- NMI M 8 Pattern Approval Specifications for Protein Measuring Instruments for Grain
- NMI V10 Uniform Test Procedures for the Verification, Certification and In Service Inspection of Protein Instruments for Grain

5.6 Test Weight Assessment - Schopper Chondrometer Reference Method

5.6.1 Definitions

The Schopper Chondrometer is used for the measurement of Grain Density (Density is also known as "Bushel Weight", "Test Weight" or "Hectolitre Weight").

5.6.2 Scope

This method is applicable to all cereal grains.

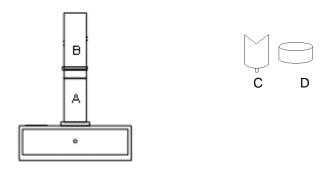
5.6.3 Apparatus

- 1L Schopper Calibrated Chondrometer
- 2 decimal place balance
- Plastic bowl

5.6.4 Reagents

Not applicable

5.6.5 Procedure



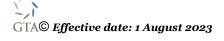
- Secure bottom half of cylinder A to base plate on the chondrometer box.
- Ensure the sliding divider C is in the slot on cylinder A.
- Place weight D on top of sliding divider.
- Secure top half of cylinder B to the bottom half A.
- Ensure the slider is closed and pour grain in the cylinder at a constant rate until full to the top.
- Pull the sliding divider out and the weight will move down, drawing the grain down with it (you will hear it moving down).
- Once the weight D is at the bottom, replace the sliding divider back in the slot.

- Carefully tip the cylinder upside down and tip out all the grain remaining above the divider. Make sure to catch the weight D as it drops down.
- Place a plastic container on the electric balance and tare to read zero.
- Remove the blade from the chondrometer and tip the measured litre of grain into the plastic container and weigh.
- The weight is in grams and needs to be multiplied by 0.1 (divided by 10) to obtain a density in kg/hl.
- Always undertake analysis in duplicate and average results.
- Report the result to one (1) decimal place.

5.6.6 References

Test Weight Per Bushel - AACC Method 55-10

National Measurement Institute General Certificate of Approval No 4/10/0A



5.7 Test Weight Assessment – Franklin Mark 11 Chondrometer Reference Method

5.7.1 Definitions

This is the Franklin Mark 11 Chondrometer reference method to determine the density of cereal grains (otherwise known as the Test Weight) expressed as kilograms per hectolitre.

5.7.2 Scope

This method is applicable to all cereal grains.

5.7.3 Apparatus

- Franklin Mark II Drop Weight Trade Certified chondrometer
- Pre-filling Cup

5.7.4 Reagents

Not applicable.

5.7.5 Procedure

- Assemble the instrument together and place the calibration weight onto the top of the measuring cylinder.
- Place the measuring cylinder with weight on the hook at the end of the measuring beam.
- Calibrate the instrument by moving the sliding weight to the position corresponding to 40kg/hl on the measuring beam. The beam should balance equidistantly between the top and bottom of the square space at the other end of the beam.
- If the beam is not balanced, turn the calibration screw at the other end of the beam until the correct setting is achieved.
- Remove the calibration weight. The instrument is then calibrated.
- Insert the cutter bar into the bottom measuring cylinder and place the drop weight on top of the cutter bar.
- Fit the top filling cylinder onto the measuring cylinder.
- Fill the pre-filling cup with grain. Sample to be "as is".
- Steadily pour the grain from the pre-filling cup with one hand into the top filling cylinder until it is full whilst holding both cylinders together.
- Withdraw the cutter bar in a single swift motion.
- Re-insert the cutter in the slit and push it through the grain with a single firm stroke.
- Remove the top filling cylinder from the measuring cylinder and discard the grain remaining above the cutter, while holding the cutter in place.

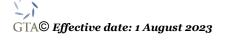
- Remove the cutter and suspend the measuring container from the measuring beam of the chondrometer.
- Adjust the sliding weight on the beam until the instrument is balanced.
- Read the test weight of the graduated balance beam at the point indicated by the sliding weight and record the result in kilograms per hectolitre.
- Report the result to one (1) decimal place.

5.7.6 References

Test Weight Per Bushel - AACC Method 55-10

ISO7971-2

National Measurement Institute General Certificate of Approval No 4/10/0A



5.8 Test Weight Assessment – Kern 222 Chondrometer Reference Method

5.8.1 Definitions

This is the Kern 222 Trade Certified Chondrometer reference method to determine the density of cereal grains (otherwise known as the test weight) expressed as kilograms per hectolitre.

5.8.2 Scope

This method is applicable to all cereal grains.

5.8.3 Apparatus

- Kern 222 Trade Certified Chondrometer with valid Regulation 13 certificate.
- Electronic balance 0.01g resolution.

5.8.4 Reagents

Not applicable

5.8.5 Procedure

- Assemble the measuring container with the grain cutter inserted in the slit. Place the brass piston on top of the cutter blade. Connect the filling hopper securely on the top of the measuring container.
- Fill the pre-filling cup with grain. Grain sample to be "as is".
- Empty the pre-filling cup out onto a large sample tray and manually remove any foreign material e.g., whiteheads, straw, barley, lupins, sticks stones etc.
- Pour the remaining grain from the sample tray back into the pre-filling cup. Ensure that the pre filler cup is filled up to or above the internal filling line/groove.
- Steadily pour the grain from the pre-filling cup into the filling hopper until the filling hopper is full.
- Grasp the measuring container firmly with one hand and with the other hand withdraw the cutter in a single swift motion.
- Re-insert the grain cutter in the slit and push it through the grain with a single firm stroke.
- Remove the filling hopper from the measuring container and discard the grain remaining above the cutter, while holding the cutter in place.
- Remove the cutter and return the base bucket to an upright position and then withdraw the cutter.
- Place the Steel Bowl onto the balance and press the T (Tare) button, ensure Zeros are displayed.
- Pour the grain from the bucket into the steel bowl.

- The weight in grams will appear on the display of the balance. This figure is referred to as the weight in grams per litre.
- All numerical results are to be written down to two decimal places.

5.8.6 References

ISO Method 7971-2

National Measurement Institute General Certificate of Approval No 4/10/0A

5.9 Trash and Screenings Assessment - Reference Method

5.9.1 Definitions

This is the reference method used to determine the percentage by weight of Trash and Screenings, including Small Foreign Seeds.

5.9.2 Scope

This method is applicable to maize.

5.9.3 Apparatus

Agtator Shaking Device

Maize Screen 4.75mm with the following specifications:

- 300mm diameter discs x 0.9mm stainless steel perforated with 4.75mm round holes. The perforations of each row shall be staggered in relation to the adjacent row.
- Hole width as assessed by an Engineers Pin Gauge is to be 4.75mm \pm 0.01 mm. Pin Gauge, being 4.76mm and 4.74, needs to have a valid Regulation 13 certificate.
- Compliance testing shall be undertaken by randomly selecting 74 holes and measuring using the above Gauge. 0 to 25 slots are an acceptable failure rate. Refer to separate procedure.

Analytical balance accurate to at least 0.01g

5.9.4 Reagents

Not applicable.

5.9.5 Procedure

Screenings, Small Foreign Seeds & Trash

- Obtain a certified half litre sample of grain. Sample to be "as is".
- Place the maize screen on top of the Agtator platform. Ensure the maize screen is clean, smooth, dry and free of grain residues in the holes.
- Ensure the Agtator is set to perform 40 to and fro movements over a period of approximately 68 seconds.
- Pour the half litre of grain in one movement onto the screen surface. No additional movement or spreading of the sample over the screen is to occur.
- Turn on the Agtator and allow it to run until the 40 movements have been completed.
- Gently remove the screen and pan from the Agtator and detach the screen from the pan.

• Calculate Screenings percentage - Weigh the contents of the pan on an appropriate top pan balance and calculate the percentage as follows:

Screenings by wt (%) =
$$\frac{\text{Screenings Weight}}{\text{Total Weight}}$$
 X 100

• Calculate Small Foreign Seeds percentage - Separate any Small Foreign Seeds (SFS) as listed in the Definitions Section of these Standards from the Screenings fraction and weigh these separately.

SFS by wt (%) =
$$\underline{SFS Weight}$$
 X 100
Total Weight

• Calculate Trash percentage - Separate any Trash above the screen (chaff, backbone, other Foreign Seed Pods not otherwise listed whether whole or in pieces and other light material) and weigh separately.

Trash (%) =
$$\frac{\text{Trash Weight}}{\text{Total Weight}}$$
 X 100

• Report all results to the nearest 0.1%.

5.9.6 References

No go gauge with Regulation 13 certificate.

5.10 Defective Grains Assessment - Reference Method

5.10.1 Definitions

This describes the method of assessment of deliveries of maize for the various types of defective grains described in these maize Standards. These are defined as:

% by Weight 200 grams	Count per entire load
Broken	All Smuts except Boil Smut
Damaged	Pink Stained
Dark Grain	
Dead	
Field Fungi	
Heat Damaged or Bin Burnt	
Insect Damaged	
Mouldy or Storage Mould	
Silk Cut	
Sprouted	
Star Burst	

5.10.2 Scope

This method is applicable for all deliveries of maize.

5.10.3 Apparatus

Maize Screen 4.75mm with the following specifications:

- 300mm diameter discs x 0.9mm stainless steel perforated with 4.75mm round holes. The perforations of each row shall be staggered in relation to the adjacent row.
- Hole width as assessed by an Engineers Pin Gauge is to be 4.75mm \pm 0.01 mm. Pin Gauge, being 4.76mm and 4.74, needs to have a valid Regulation 13 certificate.
- Compliance testing shall be undertaken by randomly selecting 74 holes and measuring using the above Gauge. 0 to 25 slots is an acceptable failure rate. Refer to separate procedure.

Analytical balance accurate to at least 0.01g

Magnification Lamp and/or Light box

Visual Recognition Standards, with the following photographic standards being recognised by GTA:

 Visual Recognition Standards Guide for Grain Commodity Sampling and Assessment – Issued August 2023, GTA

5.10.4 Reagents

Not applicable

5.10.5 Method

- Sample to be "as is".
- Instruments of magnification and a Light Box may be used to assist the determination of the level of visually defective grains present in the sample.
- Each grain should be examined to determine if it is classified as defective. An individual kernel may only have one defect, being the defect type with the tightest tolerance in the standard.
- The defective grains percentage can be assessed with the assistance of the GTA Approved photographic standards (Visual Recognition Standards Guide) or Approved objective measurement instruments where appropriate.
- For nil tolerance defects, the tolerance (rejection of the load) can apply if the defect is detected at any stage of the delivery or testing process, including in the truckload before sampling, in the probe sample, in the half litre sample, in the 200 gram sample or during discharge into the receival hopper after assessment.
- For Defective grains with tolerances above zero, assessment is made on a 200 gram sample obtained from grain remaining above the 4.75 mm screen after the Screenings assessment has been conducted.
- Following sieving, the grain remaining on the top screen should be examined under conditions of good lighting for a period of at least 30 seconds but no more than 60 seconds. If defective grains are found, the level of defect shall be determined using a 200 gram sample and unlimited time for assessment may occur.
- If defective grains which have a tolerance based on % in a 200 gram sample are detected, a 200 gram sub sample should be drawn from across the top of the screen. Remove each defective grain type from the 200 gram sample and weigh.
- Where a separate defect sub-category exists, for example Damaged, all defects within that category are to be weighed together.
- Report all applicable results to the nearest 0.1% as the weight in a 200 gram sample.

5.10.6 References

Visual Recognition Standards Guide for Grain Commodity Sampling and Assessment – Issued August 2023, GTA

5.11 Contaminants, Foreign Material and Total Admixture Assessment – Reference Method

5.11.1 Definitions

This describes the method of assessment of deliveries of maize for the various types of Contaminants described in these maize Standards. This includes Foreign Material, various Contaminants and Total Admixture. The various contaminant types and their assessment methods are described in this method as follows:

Length in cm per half litre	Count per half litre	% by weight in half litre	Count per entire load
Ryegrass Ergot	All Weed Seeds except Type 2, includes Foreign Seed Pods where specified	Foreign Material	Cereal Ergot
	Earth	Small Foreign Seeds	Chemicals Not Approved for Maize or in Excess of the MRL
Weight in grams per 2.5 litres	Insects Large – Live or Dead	Total Admixture*	Objectionable Material
Stones	Insects Small – Live or Dead	Trash*	Odour
Count per 2.5 litres	Sand		Pickling Compounds or Artificial Colouring
Gumnut	Snails		Smut (all except Boil Smut)
PPB	PPM		Stored Grain Insects and Pea Weevil - Live
Aflatoxin	Fumonisin		Type 2 weed seeds

^{*} May or may not include a contaminant.

5.11.2 Scope

This method is applicable for all deliveries of maize.

5.11.3 Apparatus

Maize Screen 4.75mm with the following specifications:

- 300mm diameter discs x 0.9mm stainless steel, perforated with 4.75mm round holes. The perforations of each row shall be staggered in relation to the adjacent row.
- Hole width as assessed by an Engineers Pin Gauge is to be 4.75mm \pm 0.01 mm. Pin Gauge, being 4.76mm and 4.74mm, needs to have a valid Regulation 13 certificate.
- Compliance testing shall be undertaken by randomly selecting 74 slots and measuring using the above Gauge. o to 25 slots is an acceptable failure rate. Refer to separate procedure.

Analytical balance accurate to at least 0.01g

Visual Recognition Standards, with the following photographic standards being recognised by GTA:

- Visual Recognition Standards Guide for Grain Commodity Sampling and Assessment
 Issued August 2023, GTA
- Seed Impurities of Grain Identification Guide, 3rd Edition, GTA
- Insects of Stored Grain, A Pocket Reference, 2nd Edition, CSIRO

Mesh Screen (optional)

Ruler

5.11.4 Reagents

Not applicable.

5.11.5 Method

- Sample to be "as is".
- For contaminants with tolerances above zero, assessment is made on the half litre sample on grain above and below the 4.75mm screen after the Screenings assessment has been conducted.
- For nil tolerance contaminants, the tolerance (rejection of the load) may apply if the contaminant is detected at any stage of the delivery or testing process, including in the truckload before sampling, in the probe sample, in the half litre sample or during discharge into the receival hopper after assessment.
- Following sieving, the grain remaining on the top and in the bottom screen should be examined under conditions of good lighting. There is no time restriction for this assessment. If contaminants are found, they shall be removed by hand and assessed in accordance with the tolerance prescribed in these Standards under 5.11.1.
- If any Stones are found in the initial half litre sample, then a further four half litre samples should be taken. If the total weight of all Stones found in the combined 2.5L sample is above 4.0g, the sample is to be rejected.
- If a Gumnut is found in the initial half litre sample, then a further four half litre samples should be taken. If a Gumnut is found in any of these samples, the load is to be rejected.
- Seed contaminants are to be assessed using the appropriate visual assessment method and in accordance with the tolerance prescribed in these Standards under 5.11.1. Note that for Type 1 weed seeds, tolerances apply to individual seeds whereas for all other Types listed, tolerances are the total of all seeds in each Type.
- Small Foreign Seeds (SFS) are assessed in the bottom tray (catchpan). These may need to be physically removed from all non-SFS material in the bottom tray. Alternatively, to assist in separating SFS from non-SFS material in the bottom tray, a mesh screen may be used. Place the sample over the mesh screen over a white tray and gently shake. SFS tend to remain on top of the mesh screen. Physical hand separation of SFS may still be required using this method.

- Note that any seed pods detected must not be opened. Whole pods or part thereof are classified as Trash unless tolerances are specified in Foreign Seeds.
 - Foreign Material refers to all material other than whole or broken maize seed in the sample being assessed. Following assessment of each separate parameter, calculate the percentage Foreign Material by adding these separate parameters.
- Total Admixture is the total of Foreign Material, Screenings and Trash. Following assessment of each of these separate parameters, calculate the percentage Total Admixture by adding the three separate categories.
- Where depicted, other contaminants should be assessed using the GTA Approved photographic standards. Where reference material is not available, other contaminants should be assessed by reference to the Definitions of those parameters.
- For assessment of Pickling Compounds, Chemicals not Approved for Maize or Chemicals in Excess of the MRL, it is recommended all deliveries are accompanied by a signed declaration referring to its chemical status. Where the receiving agent believes that the visual appearance and/or odour of grain suggests that it has been treated with a non approved chemical, it is recommended the grain is not received until the representative "as received" sample has been tested by an approved independent laboratory and the presence or absence of non approved chemicals ascertained.
- For assessment of Aflatoxin and Fumonisin, a representative sample from the Grower Load Composite sample may need to be taken and sent to a laboratory for subsequent analysis.
- Report results as follows:

Count per half litre – nearest whole number Length in cm per half litre – nearest 0.1cm Percentage by wt in half litre – nearest 0.1% Weight in grams in 2.5 litres – nearest 0.1g PPB (parts per billion) – nearest whole number PPM (parts per million) – nearest whole number

5.11.6 References

Visual Recognition Standards Guide for Grain Commodity Sampling and Assessment – Issued August 2023, GTA

Seed Impurities of Grain Identification Guide, 3rd Edition, GTA

Insects of Stored Grain, A Pocket Reference, 2nd Edition, CSIRO

Ute Guide Series, GRDC

5.12 Screen Hole Size Compliance Procedure

5.12.1 Definition

This is the recommended procedure for determining whether the screen hole size complies with the Standard and relevant legislation.

5.12.2 Scope

This procedure is applicable to all maize deliveries and screens used for assessment purposes.

5.12.3 Apparatus

Engineers Pin Gauge, 4.76mm and 4.74mm, with a valid Regulation 13 certificate

Checking template (if available)

Calibration Sticker

5.12.4 Reagents

Not applicable.

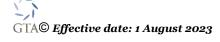
5.12.5 Method

- Compliance testing shall be undertaken by randomly selecting 74 holes and measuring using the above Gauge.
- Place screen or disc with the smooth surface up so that it sits horizontally.
- Examine the screen for any damage to the holes. If there is any damage affecting the accuracy of the holes or the screen immediately reject the screen.
- Ensure the screen is labelled with the correct hole size, the commodity that is normally tested on the screen (maize) and the screen identification number.
- For screen accuracy, place relevant checking template (testing 74 holes) centred as much as possible (use the handle as a guide) on top of screen and rotate so that all the holes line up. For discs place the disc on top of relevant checking template, rotate disc until all the holes line up then clamp with bulldog clips.
- Select the appropriate GO/NO GO GAUGE for the screen/disk to be tested i.e., for maize, the maize gauge 4.74mm 4.76mm.
- Hold the GO/NO GO GAUGE in the middle.
- Place an end of the GO/NO GO GAUGE vertically over the hole on the template.
- Release the GO/NO GO GAUGE. Gauges are not to be pushed through holes.
 - If the GREEN (GO) end does not go through then the hole fails. Record this event and move on to the next hole.

- If the GREEN (GO) end does go through then the hole size is greater than the nominated size of the GREEN end. Proceed to test the hole with the RED (NO GO) end as follows:
 - If the RED (NO GO) end does not go through then the hole size is less than the nominated size of the RED end and greater than the nominated size of the Green End, hence the hole is within the accepted range and passes.
 - If the RED (NO GO) end does go through then the hole fails. Record this event and move on to the next hole.
- Proceed to test all 74 holes, recording each failure.
- 0 to 25 holes is an acceptable failure rate.
- If the screen meets the tolerances:
 - Record results on the equipment record
 - Affix the relevant calibration sticker to the side of the sieve (not the catch pan)

5.12.6 References

Not applicable.



SECTION 6 REFERENCE MATERIALS

At the time of publishing this Manual, the following photographic Reference Material referred to in this Manual is considered by GTA to be suitable as an aid to classification of maize.

Industry should be aware that all such material is controlled by the author of that material and appropriate copies of that material can be obtained from the author.

The method of printing, copying, storing, using or otherwise obtaining such Reference Material may impact on the appearance of its content. This may impact on the classification of maize. Industry should note the method of publication of the material by the author and other relevant information such as version number to ensure they have the appropriate version.

Name of Material	Material Type	Author	Version Number	Applicable Dates
Defective Grains				
Visual Recognition Standards	Hardcopy booklet	GTA	n/a	Issued
Guide for Grain Commodity				August
Sampling and Assessment				2023
Contaminants				
Grain Quality Winter Grain Crops:	Hardcopy booklet	GRDC	n/a	n/a
The Ute Guide				
Weeds: The Ute Guide	Hardcopy booklet	GRDC	Various	n/a
			editions	
Insects of Stored Grain, A Pocket	Hardcopy booklet	CSIRO	2 nd Edition	2007
Reference				
Visual Recognition Standards	Hardcopy booklet	GTA	n/a	Issued
Guide for Grain Commodity				August
Sampling and Assessment				2023
Seed Impurities of Grain	Hardcopy booklet	GTA	3 rd Edition	n/a
Identification Guide				