

GRAIN TRADE AUSTRALIA

Section 2 – OATS TRADING STANDARDS

2021/22 SEASON

TABLE OF CONTENTS

SECTIO	ON 1 INTRODUCTION	2
SECTIO	ON 2 DEFINITIONS	3
SECTIO	ON 3 GRAIN QUALITY STANDARDS	17
SECTIO	· ·	
SECTIO	·	
5.1	Introduction	23
5.2	Sampling	
5.3	Moisture Assessment of Cereals – Fan Forced Oven Reference Method	
5.4	Moisture Assessment of Cereals – Brabender Oven Reference Method	28
5.5	Moisture Assessment of Cereals – NIR	30
5.6	Test Weight Assessment - Schopper Chondrometer Reference Method	31
5.7	Test Weight Assessment - Franklin Mark 11 Chondrometer Reference Method	
5.8	Test Weight Assessment – Kern 222 Chondrometer Reference Method	35
5.9	Unmillable Material Assessment – Reference Method	
5.10	Defective Grains Assessment – Reference Method	
5.11	Contaminants Assessment – Reference Method	41
5.12	Varietal Declaration Procedure	44
5.13	Screen Slot Size Compliance Procedure	46
SECTIO	ON 6 REFERENCE MATERIALS	48

SECTION 1 INTRODUCTION

General

Since 1999 Grain Trade Australia has on an annual basis reviewed, produced and published on behalf of industry Oats Trading Standards (Standards) through its Standards Committee (Committee).

In order to provide a consistent message to both domestic industry and international buyers, Grain Trade Australia (GTA) encourages input into development of these Standards. Additionally, we urge industry to use the Standards contained within this Manual as applicable when buying and trading Australian Oats.

Considerations to the Standards

This section of the Manual relating to Oats has been produced following the annual review by GTA of Standards. There are various sections of this Manual relating to Standards and associated procedures and industry is encouraged to take account of all relevant sections when applying these Standards to Oats bought and traded domestically or internationally.

The Grades referred to in this document are a combination of:

- Grades commonly introduced across the country on an annual basis and are generally the same in each State where Oats is grown or traded
- Grades that may not be introduced every season or only introduced in a regional area. These grades may be created for various reasons including to meet the specific quality requirements of a customer, as specific varietal segregations or to deal with specific quality issues with harvested grain in a localised area

Industry should note the list of Grades in this Manual is not exhaustive.

Variations to Standards

Whilst the information in this Manual is current at time of publication, you will need to monitor the GTA Member Updates, the GTA website (www.graintrade.org.au) and other applicable information to ensure that you are aware of the changes to the Standards and the impact on your own trading arrangements.

Varieties

Approved and recommended varieties to be grown and acceptable within each grade are listed within this document. Variety integrity and correct variety assessment is an integral part of the grain classification and Standards application process. GTA endorses the varietal classifications as listed in this Manual and encourages all industry to follow the approved varietal list as listed in this Manual where relevant.

Changes to varietal classifications may occur at any time during the season following the publication of this Manual. As these changes will not necessarily be included in this Manual industry should implement their own procedures for monitoring the varietal classification process.

Timing of Standards Development

The Standards outlined in this Manual are applicable for the entire season of 2021/22. Standards apply to grain assessed as per these Standards from 1 August 2021 to 31 July 2022.

SECTION 2 DEFINITIONS

The following Defect definitions are to be read in conjunction with the images displayed in the GTA Visual Recognition Standards Guide for Grain Commodity Sampling and Assessment located on the GTA website at www.graintrade.org.au. The images in that document display the minimum and/or maximum coverage and attributes of the Defective Grain types as defined in these Standards.

As Is

In terms of sample assessment, is the representative sample as taken from the load tendered for delivery without any interference to the sample. That is, there has been no cleaning or screening of the sample prior to analysis. The sample may also be referred to as a "dirty" sample.

Broken Grain

Refer to Damaged Grain.

Cereals

In the context of these Standards, cereals refer to wheat, barley, oats, cereal rye, triticale, sorghum, maize and rice.

Cereal Smuts

Cereal Smuts include all smuts on all cereal grains. This includes but is not limited to:

Ball Smut

Are those infected by the spores of the fungus *Tilletia caries*. They have the appearance of pale, plump, slightly oversized grains. These grains are easily crushed between the fingers and contain a mass of black powder (spores) with a distinctive rotten egg smell. This may also be called Stinking Smut or Bunt.

Covered Smut

Covered smut is caused by various fungi of the *Ustilago spp*.

Loose Smut

Loose smut is the result of the fungus *Ustilago tritici* developing in the head during the growing phase.

A nil tolerance applies to all smuts in cereal kernels.

Chemicals not Approved for Oats

Refers to the following:

- Chemicals used on the growing crop in the State or Territory where the Oats was grown in contravention of the label
- Chemicals used on stored Oats in contravention of the label
- Chemicals not registered for use on Oats
- Oats containing any artificial colouring, pickling compound or marker dye commonly used during crop spraying operations that has stained the Oats

- Oats treated with or contaminated by Carbaryl, Organochloride chemicals, or diatomaceous earth
- Chemical residues in excess of Australian Commonwealth, State or Territory legal limits (see Maximum Residue Limit and National Residue Survey)

For further information on this topic, refer to the document "Australian Grains Industry Post Harvest Chemical Usage Recommendations and Outturn Tolerances 2021/22" - see GTA website http://www.graintrade.org.au/nwpgp.

Clean Seed Basis

For the purposes of assessment of various defective grains, clean seed includes all Oat seeds remaining above the screen following the Screening process.

Contaminants

Contaminants are defined individually in these Standards and consist of the following:

- Cereal Ergot
- Chemicals not Approved for Oats
- Chemicals in excess of the MRL
- Earth
- Foreign Seeds
- Insects Large
- Insects Small
- Objectionable Material
- Odour
- Other Foreign Material
- Pickling Compounds or Artificial Colouring
- Ryegrass Ergot
- Sand
- Smuts Cereal smuts
- Snails
- Stones
- Stored Grain Insects and Pea Weevil Live

Contaminants may be referred to as foreign material, being all material other than whole or broken seeds or hulls of the Oats being assessed.

Damaged Grains

Damaged Grains are grains with a quarter or more of the grain missing. This includes any mechanical damage to the germ.

This definition is to be read in conjunction with the photo in the Visual Recognition Standards Guide which depicts the minimum affected standard for a grain to be classified as Damaged.

Defective Grains

Defective grains refer to Oats that has been damaged to some degree, as outlined in these Standards.

They include the following:

- Damaged Grains
- Dry Green or Sappy
- Field Fungi
- Frost Damaged
- Insect Damaged
- Septoria
- Severely Damaged
- Shot

- Sprouted
- Stained Grains
- Stained Groats

An individual kernel may only have one defect, being the defect type with the tightest tolerance in the standard.

Dry Green or Sappy

Dry Green grains are those whose surface is distinctively green. Dry Green grains are usually dry and hard.

Sappy grains are generally soft when pressed. They may or may not be green. Any level of sappiness is classified as defective.

This definition is to be read in conjunction with the photo in the Visual Recognition Standards Guide which depicts the minimum affected standard for a grain to be classified as Dry Green or Sappy.

Earth

Earth is defined as a clod of dirt, being 5mm or less in diameter.

Ergot

Ergot is a purplish black fungal body, which contaminates cereal and ryegrass kernels when they are infected by the fungus *Claviceps purpurea*.

Ryegrass Ergot

Ryegrass ergot is *Claviceps purpurea* infection of ryegrass kernels. Tolerances are defined in terms of overall length in cm when pieces found in the sample are aligned end on end.

Cereal Ergot

Cereal ergot is *Claviceps purpurea* infection of any cereal kernels. Tolerances are defined in terms of the total number of pieces or whole affected kernels of any cereal found in the sample.

Field Fungi

Field Fungi refers to individual kernels where the seed coat has grey to black spotting occurring anywhere on the grain. Coverage greater than approximately 10% of the grain surface is considered defective.

Grains that show approximately 10% or less discolouration are to be classified as sound.

Grains that are soft (that are not classified as Sappy) and/or emit a mouldy odour are to be classified as Objectionable Material.

This definition is to be read in conjunction with the photo in the Visual Recognition Standards Guide which depicts the minimum affected standard for a grain to be classified as Field Fungi.

Foreign Seeds

Foreign Seeds are defined as seeds of any plant, other than the species of crop being tendered for delivery. Foreign Seeds are classified into two broad groups; those with specific tolerances listed in the Standards, and those without. The latter are termed "Small Foreign Seeds".

Seeds with specific tolerances have been categorised into several groups. These are:

Type 1

Colocynth (Citrullus colocynthis)
Jute (Corchorus olitorius)
Long Head Poppy (Papaver dubium)
Mexican Poppy (Argemone mexicana)
New Zealand Spinach (Tetragonia tetragonoides)
Parthenium Weed (Parthenium hysterophorus)*
Poppy (Field) (Papaver rhoeas)
Poppy (Horned) (Glaucium flavum)
Wild Poppy (Papaver hybridum)

* QLD only. NIL tolerance in NSW/VIC/SA

Type 2

Castor Oil Plant (Ricinus communis)
Coriander (Coriandrum sativum)
Crow Garlic/Wild Garlic (Allium vineale)
Darling Pea (Swainsona spp)
Double Gees / Spiny Emex / Three Cornered Jack (Emex australis)
Opium Poppy (Papaver somniferum)
Peanut seeds and pods (Arachis hypogaea)
Ragweed (Ambrosia sp)
Rattlepods (Crotalaria sp)
Starburr (Acanthospermum hispidum)
St. Johns Wort (Hypericum perforatum)

Туре за

Bathurst Burr (Xanthium spinosum)
Bellvine (Ipomoea plebeia)
Branched Broomrape (Orobanche ramosa)
Bulls Head / Caltrop / Cats Head (Tribulus terrestris)
Cape Tulip (Homeria spp)
Cottonseed (Gossypium spp)
Dodder (Cuscuta spp)
Noogoora Burr (Xanthium pungens)
Thornapple (Datura spp)

Type 3b

Vetch (Commercial) (Vicia spp) Vetch (Tare) (Vicia sativa)

Type 3c

Heliotrope (Blue) (Heliotropium amplexicaule) Heliotrope (Common) (Heliotropium europaeum) Note included in this Type are tolerances for seeds or pods

Type 4

Bindweed (Field) (Convolvulus arvensis)
Cutleaf Mignonette seeds (Reseda lutea)
Darnel (Drake Seed) (Lolium temulentum)
Hexham Scent / King Island Melilot (Melilotus indicus) only acceptable if no tainting odour is present
Hoary Cress (Cardaria draba)
Mintweed (Salvia reflexa)
Nightshades (Solanum spp)
Paddy Melon (Cucumis myriocarpus)
Skeleton Weed (Chondrilla juncea)*



Variegated Thistle (Silybum marianum)

Note: Skeleton Weed Flowers (Seed Heads) are included in Unmillable Material above the Screen. Any Cutleaf Mignonette Pods are to be broken open and the seeds counted.

Type 5

Knapweed (Creeping/Russian) (Acroptilon repens)
Paterson's Curse / Salvation Jane (Echium plantagineum)
Sesbania Pea (Sesbania cannabina)

Type 6

Saffron Thistle (Carthamus lanatus)

Type 7a

Adzuki Beans (Vigna angularis)

Broad Beans (Vicia faba)

Chickpeas (Cicer arietinum)

Colombus Grass (Sorghum almum)

Corn (Maize) (Zea mays)

Cowpea (Vigna unguiculata)

Faba Beans (Vicia faba)

Johnson Grass (Sorghum halepense)

Lentils (Lens culinaris)

Lupin (Lupinus spp)

Medic Pods (Medicago spp)

Peas (Field) (Pisum sativum)

Safflower (Carthamus tinctorius)

Soybean (Glycine max)

Sunflower (Helianthus annuus)

And any other seeds or pods greater than 5mm in diameter. Includes all Onion Weed pods regardless of size.

Type 7b

Barley (2 row) (Hordeum distichon)

Barley (6 row) (Hordeum vulgare)

Bindweed (Australian) (Convolvulus erubescens)

Bindweed (Black) (Polygonum convolvulus)

Brome Grass (Bromus spp)

Carrot Weed (Daucus carota)

Durum (Triticum durum)

Red / Spring Feed Wheats (Various)

Oats (Sand) (Avena strigosa)

Rice (Oryza sativa)

Rye (Cereal) (Secale cereale)

Ryegrass on Stalk (Lolium spp)

Sorghum (Grain) (Sorghum bicolor)

Sorghum (Forage) (Sorghum spp)

Triticale (Triticosecale spp)

Turnip Weed Pods (Rapistrum rugosum) - regardless of size

Wheat (Triticum aestivum)

Type 7b includes any other Foreign Seeds not specified in Types 1 - 7a, Type 8 or elsewhere in Small Foreign Seeds or Unmillable Material Above the Screen.

Type 8

Oats (Black or Wild) (Avena fatua)*

* Individual seeds to be counted if present in a cluster.



Note that Wild Radish pods and Milk Thistle pods are not classified as Foreign Seeds but are defined as Unmillable Material Above the Screen. All other Foreign Seed Pods not listed and that are not greater than 5mm in diameter (Type 7a) are included as Unmillable Material Above the Screen, whether whole pods or part thereof.

Frost Damaged

Frost Damaged refers to grain damaged as a result of frost during the maturation phase. The definition does not include grain pinched as a result of dry conditions or disease during maturation.

Frost Damaged Oats appear pinched and sunken in on the back and sides on the top side of the grain away from the germ.

Grade

Grade refers to the classification given to the load after it has been sampled and tested, and has been classified according to these Standards.

For Oats there are Milling and Feed grades. Refer to individual commodity Standards.

The Grade into which a load is classified shall be determined by its variety, and then by the various physical quality specifications detailed in these Standards.

Groat

Groats refers to the de-hulled grains in Oats. The grains are either partially or wholly de-hulled, frequently caused by physical damage during the harvesting or handling process.

Hit and Miss

In relation to screen slots, refers to the sequence of slots on the screen when viewing along a row facing the direction of the slots. That is, the screen is made of a series of slots and "no slots" in sequence equidistant.

Insect Damaged

Any visible insect damage penetrating throgh to the white endosperm is to be classified as defective.

This definition is to be read in conjunction with the photo in the Visual Recognition Standards Guide which depicts the minimum affected standard for a grain to be classified as Insect Damaged.

Insects - Large and Small

These are insect contaminants of grain that do not cause damage to stored grains. There are separate tolerances for Large and Small Insects. They include but are not restricted to:

Large Insects	Small Insects
Desiantha Weevil (Desiantha spp)	Aphids
Grasshoppers, Locusts	Minute Mould Beetle (Corticaria spp)
Ladybirds	Mites (Acarina spp.)
Pea Weevil (Bruchus pisorum) (dead only)	Stored Grain Insects (dead only)
Sitona Weevil (Sitona spp)	
Wood Bugs	

Tolerances apply to either Live or Dead whole Insects for most species, however note for Live Pea Weevil and Live Stored Grain Insects, a nil tolerance applies – refer to the definition of Stored Grain Insects.

For all Insects, pieces of Insects are classified as Other Foreign Material.

Load

A load is a bulk unit tendered for delivery.

Maximum Residue Limits

Maximum Residue Limits (MRLs) are the maximum amount of a chemical residue or its metabolite that is legally permitted on or in an agricultural commodity. The Australian Pesticides and Veterinary Medicines Authority (APVMA) sets MRLs. These MRLs are set at levels which are not likely to be exceeded if the agricultural or veterinary chemicals are used in accordance with approved label instructions and can be found on the ComLaw website at the following address https://www.legislation.gov.au/Series/F2019L01105.

Australian MRLs may differ significantly from those prescribed by foreign countries and the International Codex Alimentarius Commission. Consequently grain exporters must be aware of MRLs of importing countries and which countries accept Codex MRLs. Foreign country MRLs may be accessed directly from foreign government websites. Industry should always confirm the accuracy of these MRL listings through their own means.

Moisture

This is the amount of water present in the sample as determined by the appropriate analytical method.

N/A

In these Standards means not applicable. That is, no minimum or maximum tolerance exists. The quality parameter may exist at unlimited levels in the sample.

National Residue Survey

The National Residue Survey (NRS) gathers information and supplies chemical residue results on domestic and export grain commodities. The NRS results show Australian grain is of a high quality with respect to residues and contaminants. All grain exporters, container packers, bulk export terminal operators, Bulk Handling Companies and processors are encouraged to actively participate in the NRS grains residue monitoring program. Contravention of an overseas MRL may cause the rejection of cargoes resulting in severe financial cost being incurred and potentially jeopardising Australian grain into that market. Information about the NRS is located at http://www.agriculture.gov.au/ag-farm-food/food/nrs.

Nil

Nil in these Standards means a level of zero in a half litre sample representative of the entire load (or parcel of grain being assessed) and/or not detected in the load or in/on the delivery vessel at any stage of the receival process.

Oats

Oats includes grains of the species *Avena sativa*. It is often referred to as Common Oats. There are three common grades, being:

- Prime Milling Oats
- Milling Oats
- Feed Oats

Objectionable Material

Objectionable Material refers to objectionable foreign matter that may or may not be otherwise stated in these Standards which has the ability to degrade the hygiene of Oats, become a food safety issue of concern or has a commercially unacceptable odour. This includes but is not limited to the following:

Animal Material

This refers to meat meal, bone meal, poultry offal, meal or any other animal proteins. Animal Material also includes carcasses of dead animals such as rats and mice.

Odour

A commercially unacceptable Odour is defined as a sour, musty or other objectionable odour emanating from the Oats which is not natural or normally associated with Oats. Odour may be caused by various means which may or may not be physically discernable in the sample being assessed.

Stick / Stubble

A Stick / Stubble is defined as ligneous material with dimensions of greater than 3cm in length and 1cm in diameter. Smaller material is classified as Screenings or Unmillable material above the screen.

Tainting Agents

A Tainting Agent is any contaminant that imparts a smell or taint to Oats. It includes but is not limited to plant parts and seeds of *Eucalyptus spp*.

Water

The addition of water to grain prior to delivery is a prohibited practice.

Other

This refers to any other commercially unacceptable contaminant such as animal excreta, glass, concrete, fertiliser, metal, stones or other contaminants greater than the tolerance or specifications as allowed in the Standards.

Other Foreign Material

Refers to other material not otherwise specified as having a tolerance in these Standards that has the ability to degrade the quality of Oats. It includes, but is not limited to the following:

Fine Material

This refers to material such as dust and soil (<0.06mm in diameter) and minerals.

Snail Shell and Stored Grain Insects

This includes pieces of Snail Shell (less than half an entire shell), pieces of Stored Grain Insects (not whole) and pieces of Insects Large and Small.

Other

This includes any other non-vegetative material not listed.

Pea Weevil

Pea Weevil refers to all life stages of insects of the species *Bruchus pisorum*.

Note that a separate tolerance applies to Live and Dead Pea Weevils:

Live

A nil tolerance applies to all live Pea Weevils

Dead

- Dead Pea Weevil are included in the definition for Insects Large
- Pieces of Pea Weevils are classified as Other Foreign Material

As Pea Weevils are commonly found inside field pea seeds, it is recommended that a number of field peas present in a load of grain should be broken and assessed for the presence of this insect.

Pickling Compounds or Artificial Colouring

Pickling Compounds are those chemicals added to grain as a seed treatment or as a seed dressing prior to sowing. This includes grains that may be affected by marker dye commonly used during crop spraying operations that has stained the grain. They are usually associated with a colouring agent.

Grains contaminated in this way may be identified by an unnatural surface colour and/or colour that rubs off. Any grains that are artificially coloured regardless of intensity are defective.

Sand

A grain of sand is defined as a particle of unconsolidated (loose), rounded to angular rock fragment or mineral grain larger than 0.06mm that falls below the 2.0mm screen during the screening process. Includes Earth or Stones within these dimensions. Smaller material is classified under Other Foreign Material. Material that is retained above the 2.0mm screen is classified as Earth or Stones.

Screenings

See "Unmillable Material below the Screen".

Septoria

A fungal infection that causes light to dark discolouration on the husk and/or Groat. Septoria is included in Stained Grain.

Severely Damaged

Damage to the grain causing it to become severely discoloured. A grain exhibits one or more of the following characteristics:

Burnt / Heat Damaged

Heat Damaged or Burnt refers to those kernels that have become discoloured. Affected grains appear dark brown, or in severe cases, blackened. May also appear discoloured under the husk on the Groat.

Mould

Affected grains appear discoloured and visibly affected by mould. Note that light Septoria discolouration similar to Mould is not included in the definition of Severely Damaged – refer to Stained Grains.

Diseased / Other Serious Visual Defects

Refers to those kernels that have become discoloured and / or have a serious visual defect that is not otherwise listed in these Standards. Affected grains may have a range of visual appearances.

Does not include Field Fungi affected grains, refer to Field Fungi.

This definition is to be read in conjunction with the photo in the Visual Recognition Standards Guide which depicts the minimum affected standard for a grain to be classified as Severely Damaged.

Shot

Kernels that are Shot are those where the covering of the germ is split, but without further development of the shoot.

This definition is to be read in conjunction with the photo in the Visual Recognition Standards Guide which depicts the minimum affected standard for a grain to be classified as Shot.

Small Foreign Seeds

These are all small foreign seeds in the Unmillable Material fraction which have fallen below the screen during the screening process, except those specifically mentioned in the Foreign Seeds definition. A list of the more common Small Foreign Seeds is below. Note that not all Small Foreign Seeds may be listed.

Common Name	Scientific Name	
Amsinckia	Amsinckia spp	
Australian Phalaris	Phalaris aquatica	
Ball Clover	Trifolium glomeratum	
Bladder Soapwort	Vaccaria hispanica	
Broomrape (clover/common)	Orobanche minor	
Burrweed (Yellow)	Amsinckia spp	
Canary Grass (Australian)	Phalaris aquatica	
Canary Grass (Lesser)	Phalaris minor	
Canary Grass (Wild)	Phalaris canariensis	
Canola	Brassica rapa	
Celery (Slender)	Apium leptophyllum	
Charlock	Sinapis arvensis	
Clover (Ball)	Trifolium glomeratum	
Clover Broomrape (common)	Orobanche minor	
Cockspur (Maltese)	Centaurea melitensis	
Dock	Rumex spp	
Evening Primrose	Oenethera stricta	
Fat Hen	Chenopodium album	
Fescue	Festuca spp	
Hares Ear	Conringia orientalis	
Hedge Mustard	Sisymbrium officinale	
Horehound	Marrubium vulgare	
Juncea Canola	Brassica juncea	
Knotweed	Polygonum aviculare	
Lesser Canary Grass	Phalaris minor	
Lettuce	Lactuca spp	
Lucerne	Medicago sativa	
Maltese Cockspur	Centaurea melitensis	
Medics	Medicago spp	
Milk Thistle (Seeds)	Sonchus oleraceus	
Mustard (Wild)	Sisymbrium spp	
Mustard (Indian Hedge)	Sisymbrium orientale	
Paradoxa Grass (Seeds)	Phalaris paradoxa	

Common Name	Scientific Name
Peppercress	Lepidium spp
Phalaris (Australian) (Seeds)	Phalaris aquatica
Radish (Wild) (Seeds)	Raphanus raphanistrum
Rapeseed	Brassica rapa
Ryegrass	Lolium spp
Sage (Wild)	Salvia verbenaca
Saltbush	Atriplex spp
Slender Celery	Apium leptophyllum
Sorrel	Rumex acetosella
Sowthistle	Sonchus spp
Thistle Milk (Seeds)	Sonchus oleraceus
Turnip (Mediterranean)	Brassica tournefortii
Turnip (Wild)	Brassica rapa
Urochloa Grass	Urochloa panicoides
Verbena	Verbena spp
Wild Canary Grass	Phalaris canariensis
Wild Radish (Seeds)	Raphanus raphanistrum
Wild Sage	Salvia verbenace
Wild Turnip	Brassica rapa
Wireweed	Polygonum aviculare
Yellow Burrweed	Amsinckia spp

Snails

This refers to whole or substantially whole (more than half) Snail shells or bodies, irrespective of size. These include but are not limited to:

- Common White Snail (*Cernuella virgata*)
- White Italian Snail (*Theba pisana*)
- Pointed Snail (Cochlicella actua)
- Small Pointed Snail (Cochlicella abarbara)
- Any other snail

Pieces of Snail Shell or bodies that are less than half an entire shell or body are classified as Other Foreign Material.

Sprouted

Sprouted grains are those in which the grain has begun the germination process. A kernel that is Sprouted is one where the shoot is visibly seen growing out from the germ.

This definition is to be read in conjunction with the photo in the Visual Recognition Standards Guide which depicts the minimum affected standard for a grain to be classified as Sprouted.

Stained Grains

Stained Grains are those grains where greater than approximately 50% of the grain surface is discoloured. Various colours may be exhibited such as brown to black.

Septoria is included in Stained Grains.

GTA© Effective date: 1 August 2021 Page 13 of 48

Grains that are affected by Field Fungi or are Severely Damaged are not included in the definition of Stained Grains.

Where Stained Grains are present in a sample it is recommended the husk is removed and the Groat examined to determine if the defect is present.

This definition is to be read in conjunction with the photo in the Visual Recognition Standards Guide which depicts the minimum affected standard for a grain to be classified as a Stained Grain.

Stained Groats

This defect is checked where Stained Grains are present in the sample. Septoria is included in Stained Groats. Where this staining has occurred, it is recommended that the husk is removed and the Groat examined.

Any discolouration from the normal colour of the Groat is defective.

This definition is to be read in conjunction with the photo in the Visual Recognition Standards Guide which depicts the minimum affected standard for a Groat to be classified as a Stained Groat.

Standards

Standards means all the test parameters listed in this Manual for the specific commodity. Loads presented for delivery or samples to be assessed under these Standards must be analysed for all the parameters listed in the relevant Standards, unless otherwise specified in individual Storage and Handling Agreements.

Stone

A Stone or gravel is defined as a lump or mass of hard consolidated mineral matter that is retained above the 2.0mm screen during the screening process. Material falling through the 2.0mm screen is defined as Sand.

Note a maximum weight of 4.0g applies to the total weight of all Stones per 2.5L retained above the 2.0mm screen.

Stored Grain Insects

These are insects which cause damage to stored grain and the tolerance applies to all life stages of the insect.

These include:

Common Name	Scientific Name
Bean Weevil	Acanthoscelides obtectus
Flour mite	Acarus siro
Murky meal caterpillar	Aglossa caprealis
Foreign grain beetle	Ahasverus advena
Lesser mealworm	Alphitobius diaperinus
Pea and bean beetle –	Callosobruchus chinensis
Southern cowpea weevil	
Pea and Bean Weevil – Cowpea weevil	Callosobruchus maculatus
Cowpea weevil	Callosobruchus phaseoli
Dried fruit beetle	Carpophilus dimidiatus
Dried fruit beetle	Carpophilus hemipterus
Dried fruit beetle	Carpophilus ligneus
Dried fruit beetle	Carpophilus obsoletus
Rice Moth	Corcyra cephalonica
Flat Grain Beetle	Cryptolestes spp
White-shouldered house moth	Endrosis sarcitrella
Tropical Warehouse Moth	Ephestia cautella
Cacao moth/warehouse moth	Ephestia elutella

Common Name	Scientific Name
Mediterranean flour moth	Ephestia kuehniella
Broad-horned flour beetle	Gnatocerus cornutus
Tobacco beetle/cigarette beetle	Lasioderma serricorne
Long-headed flour beetle	Latheticus oryzae
Spider beetle black	Mezium affine
Spider beetle	Mezium americanum
Mottled grain moth	Nemapogon granella
Merchant grain beetle	Oryzaephilus mercator
Saw Tooth Grain Beetle	Oryzaephilus surinamensis
Small-eyed flour beetle	Palorus ratzeburgi
Depressed flour beetle	Palorus subdepressus
Indian Meal Moth	Plodia interpunctella
Psocids/Book lice	Psocoptera sp
White-marked spider beetle	Ptinus fur
Australian spider beetle	Ptinus tectus
Meal moth	Pyralis farinalis
Lesser Grain Borer	Rhyzopertha dominica
Granary Weevil	Sitophilus granarius
Rice Weevil	Sitophilus oryzae
Maize Weevil	Sitophilus zeamais
Angoumois Grain Moth	Sitrotroga cerealella
Yellow mealworm	Tenebrio molitor
Dark mealworm	Tenebrio obscurus
Cadelle	Tenebroides mauritanicus
Rust-red Flour Beetle	Tribolium castaneum
Confused Flour Beetle	Tribolium confusum
Warehouse Beetle	Trogoderma variable
Hairy fungus beetle	Typhaea stercorea

Note that a separate tolerance exists for dead and live Stored Grain Insects.

Live

• A nil tolerance applies to all live Stored Grain Insects

Dead

- Dead Stored Grain Insects are included in the definition for Insects Small
- Pieces of Stored Grain Insects are classified as Other Foreign Material.

Temperature - Maximum

The maximum temperature of grain tendered for delivery when sourced direct from a grain dryer is 35° C for all Grades.

Test Weight

Test Weight is a measure of the density of grain.

Unmillable Material Above the Screen

This consists of whiteheads (with grains removed), chaff, backbone, Wild Radish pods, Milk Thistle pods, Skeleton Weed Flowers (Seed Heads), other seedpods and other light material which remains above the 2.00mm screen after a sample of grain is subjected to the screening process.

It includes pieces of Stick / Stubble that are not defined as Objectionable Material i.e. being less than 3cm in length and 1cm in diameter.

It excludes contaminants for which tolerances have been stated in the relevant Standards.

• Chaff is defined as the protective material surrounding the mature seed prior to thrashing or harvesting.

Backbone is the material to which seeds are attached to the plant stem.

For the category of Unmillable Material above the screen, if the weed seed listed in this category (i.e., wild radish pods, milk thistle pods) falls through a sieve then it is classified as Screenings as opposed to Unmillable Material above the screen.

Unmillable Material Below the Screen (Screenings)

This is the total material passing through the relevant screen after a sample of grain is subjected to the screening process. It includes Small Foreign Seeds. For Oats, the screen slot size is 2.00mm x 12.7mm slotted.

Variety

This is the next lowest level taxonomic rank of a plant below that of the term "species". Differing varieties have differing genetic compositions which may endow them with differing agronomic characteristics, and/or differing end product quality characteristics. For this reason, varieties are best segregated into groups which have similar quality characteristics and/or are best suited to particular end product uses.

Varietal Master List

This list designates the varietal group into which each variety may be assigned. The Varietal Master List appears in Section 4 of these Standards.

Varietal Purity

It is recognised that a load may not be 100% of a specific variety and may be contaminated by the presence of another variety of Oats.

For Prime Milling and Milling Oats there are limits to the amount of varietal admixtures permitted, with each grade having a minimum varietal purity of 95%.

There are no varietal purity limits for Feed grades.

Varietal Restrictions

Are restrictions to the varieties able to be received into each grade. Refer to Varietal Master List for the maximum classification of each variety.

Visual Recognition Standards Guide

The Visual Recognition Standards Guide (VRSG) for Oats contains a range of photographs and illustrations to supplement the Oats Standards as outlined in this booklet. The most recent VRSG for Oats was released in August 2021.

The Defective Grain definitions listed in this Standards Booklet are to be read in conjunction with the images displayed in the VRSG. The images in that document display the minimum and/or maximum coverage and attributes of the Defective Grain types as defined in these Standards.

SECTION 3 GRAIN QUALITY STANDARDS

The following tables represent the grades of Oats as defined in this Manual.

To fully understand and accurately implement the Oats Standards, reference should be made to other relevant sections in this Manual, this includes:

- Definitions
- Varietal Master List
- Methods & Procedures
- Reference material such as the Visual Recognition Standards Guide

Other sections of the GTA Standards Manual should also be perused for general guidance on activities associated with implementation of these Standards.

As stated previously, the following Standards are applicable at the time of publishing of this Manual. Variations and new Grades may exist and industry is encouraged to keep updated with changes via reviewing the GTA website and other relevant industry information sources.

PREMINER SPECTIFICATION SPECTIFICATION SPECTIFICATION SPECTIFICATION SPECTIFICATION SPECTIFICATION Special Min (Eght)	•	ME MILLING OA		•	
Varietal Purity Min (6 by count) 95.0 Approved varieties only				1/22	
Moisture Max (%) 12.5 12			,		
Tiest Weight Min (18/16) Unmillable Matter abelow the screen Max (% by weight) 2.0 Includes whiterheads, chaff, backbone, Wild Radish pods, Milk Thistle pads, Skeleton Weed Max (% by weight) 2.0 Includes whiterheads, chaff, backbone, Wild Radish pods, Milk Thistle pads, Skeleton Weed Max (% by weight) Damaged Grains 2.0 Damaged Grains 3.0 Sported Grains to Skeleton Weed Level Skeleton Skeleton Skeleton Skeleton S			Approved varieties only		
Ummillable Material below the screen Max (6k) weight) 5	. ,				
sercen Max (% by weight) 5-0 All matter passing through a 2-0mm softent sercen — 4 on Shalk shin the direction of the slots of the weight) Forest (% by weight) Forest (Seed Heads) or other seedpods not otherwise listed. Excludes contaminants where tolerances already exist to the seed of the slots of		52.5			
Difference Sheet		5.0			
Damaged Grains 2.0 Shot (entire load) Nil		2.0	Flowers (Seed Heads) or other seedpods not otherwise liste		
Sprouted (entire load) Sprouted (entire load) Nil	DEFECTIVE GRAIN Max (% by cou	ınt, 200 grain sample, u	nless otherwise stated)		
Stained Groats (entire load) Nil Frost Damaged 1.0	Damaged Grains	2.0	Shot (entire load)	Nil	
Frost Damaged 1.0		5.0	Sprouted (entire load)	Nil	
Diversion Sappy 1.0 Insect Danaged 1.0	(includes Septoria)	Nil	Frost Damaged	1.0	
Type 1 (Individual seed basis) 5	Field Fungi (grains per half litre)	10	Severely Damaged (entire load)	Nil	
Colocynth, Jute, Long Headed Poppy, Horned Poppy, Wild Poppy, Horned Poppy, Wild Poppy, New Zealand Spinach, Parthenium Weed (Qlo nly) Castor Oil Plant, Coriander, Crow Garlic/Wild Garlic, Darling Pea, Double Gee/Spiny Poppy, Parthenium Weed (Pas Wy/CSA), Peanus tseed or pods, Ragweed, Rattlepods, Starburr, St. Johns Wort Type 3 (a)	Dry Green or Sappy	1.0	Insect Damaged	1.0	
Special Communication Spec	FOREIGN SEED CONTAMINANTS	S Max (count of seeds i			
Type 3 (a) Nil Cottonseed, Dodder, Noogoon Starburr, St. John's Wort Type 3 (a) Nil Cottonseed, Dodder, Noogoon Starburr, St. John's Wort Type 3 (b) 4 Vetch (Blue/Tare), Vetch (Commercial) Type 3 (c) 1 pod /4 seeds Type 3 (c) 1 pod /4 seeds Heliotrope (Blue), Heliotrop	Type 1 (Individual seed basis)	5	Poppy, New Zealand Spinach, Parthenium Weed (Qld only))	
Sathurst Burr, Bellvine, Branched Broomrape, Bulls Head, Captr Unip. Cottonseed, Dodder, Noogono Burr, Thornapple/False Castor Oil Type 3 (b)	Type 2	Nil	Emex/Three Cornered Jack, Opium Poppy, Parthenium We		
Type 3 (b)	Type 3 (a)	Nil	Bathurst Burr, Bellvine, Branched Broomrape, Bulls Head		
Type 4	Type 3 (b)	4			
Display Disp		·	Heliotrope (Blue), Heliotrope (Common)		
Type 6 2 Saffron Thistle Adzuki Beans, Broad Beans, Chickpeas, Colombus Grass, Corn (Maize), Cowpea, Faba Beans, Johnson Grass, Lentils, Lupin, Peas (Field), Medic Pods, Safflower, Soybean, Sunflower and any other seeds or pods greater than 5mm in diameter. Includes Onion Weed Pods regardless of size Barley, Bindweed (Australian), Bindweed (Black), Brome Grass, Carrot Weed, Wheat, Durum, Oats (Sand), Rice, Rye (Cereal), Riegmass on Stalk, Sorghum (Grain), Triticale, Turnip Weed Pods and any other weed seeds not specified in Types 1-7(a), Type 8, Unmillable above the screen or SFS Type 8 20 Oats (Black/Wild) Small Foreign Seeds (% by weight) O.5 All foreign seeds not specified in Types 1-7(b) or Type 8 that fall below the 2.0mm screen during the Screenings process OTHER CONTAMINANTS Max (count per half litre, unless otherwise stated) Smuts (entire load) Nil Includes Ball Smut, Gall Smut and other Smut species Ergot - Cereal (entire load) Nil Whole or pieces of Cereal Ergots Ergot - Ryegrass (length in cm) 2.0 Length of all pieces present aligned end on end Stored Grain insects & Pea Weevils - Live (entire load) Nil All life stages Insects - Large, Dead or Alive 10 Live or Dead. Includes Rutherglen bugs, ladybirds, grasshoppers/locusts, sitona weevils, wood bugs & pea weevil (dead only) Insects - Small, Dead or Alive 10 Live or Dead. Includes all species of aphid, mites & stored grain insects (dead only) Snalls 2 Dead or alive Earth 3 Pieces of Earth, maximum 5mm in diameter Sand 50 Individual grains of sand Stones (g per 2.5L) 4.0 Maximum weight of all Stones retained above a 2.0mm screen per 2.5L Maximum Temperature (°C) 35 Maximum temperature ex a grain dryer Objectionable Material (entire load) Nil Stick/Stubble, glass, concrete, or any other commercially unacceptable contaminant, smell or taste Chemicals Not Approved for Oats Nall Certain Winks has any commercially objectionable foreign odour due to tainting agents or improper storage causing mould, souring or musty odours			Bindweed (Field), Cutleaf Mignonette seeds , Darnel, Hexham Scent (Hexham Scent is only acceptable if no tainting odour is present) or King Island Melilot, Hoary Cress, Mintweed,		
Type 6 2 Saffron Thistle Adzuki Beans, Broad Beans, Chickpeas, Colombus Grass, Corn (Maize), Cowpea, Faba Beans, Johnson Grass, Lentils, Lupin, Peas (Field), Medic Pods, Safflower, Soybean, Sunflower and any other seeds or pods greater than 5mm in diameter. Includes Onion Weed Pods regardless of size Barley, Bindweed (Australian), Bindweed (Black), Brome Grass, Carrot Weed, Wheat, Durum, Oats (Sand), Rice, Rye (Cereal), Riegmass on Stalk, Sorghum (Grain), Triticale, Turnip Weed Pods and any other weed seeds not specified in Types 1-7(a), Type 8, Unmillable above the screen or SFS Type 8 20 Oats (Black/Wild) Small Foreign Seeds (% by weight) O.5 All foreign seeds not specified in Types 1-7(b) or Type 8 that fall below the 2.0mm screen during the Screenings process OTHER CONTAMINANTS Max (count per half litre, unless otherwise stated) Smuts (entire load) Nil Includes Ball Smut, Gall Smut and other Smut species Ergot - Cereal (entire load) Nil Whole or pieces of Cereal Ergots Ergot - Ryegrass (length in cm) 2.0 Length of all pieces present aligned end on end Stored Grain insects & Pea Weevils - Live (entire load) Nil All life stages Insects - Large, Dead or Alive 10 Live or Dead. Includes Rutherglen bugs, ladybirds, grasshoppers/locusts, sitona weevils, wood bugs & pea weevil (dead only) Insects - Small, Dead or Alive 10 Live or Dead. Includes all species of aphid, mites & stored grain insects (dead only) Snalls 2 Dead or alive Earth 3 Pieces of Earth, maximum 5mm in diameter Sand 50 Individual grains of sand Stones (g per 2.5L) 4.0 Maximum weight of all Stones retained above a 2.0mm screen per 2.5L Maximum Temperature (°C) 35 Maximum temperature ex a grain dryer Objectionable Material (entire load) Nil Stick/Stubble, glass, concrete, or any other commercially unacceptable contaminant, smell or taste Chemicals Not Approved for Oats Nall Certain Winks has any commercially objectionable foreign odour due to tainting agents or improper storage causing mould, souring or musty odours	Type 5	40	Knapweed (Creening/Russian), Patterson's Curse/Salvation	n Jane. Sesbania pea	
Type 7 (a) 1					
Type 7 (b) 20 Oats (Sand), Rice, Rye (Cereal), Ryegrass on Stalk, Sorghum (Forage), Sorghum (Grain), Triticale, Turnip Weed Pods and any other weed seeds not specified in Types 1-7(a), Type 8, Unmillable above the screen or SFS Type 8 20 Oats (Black/Wild) Small Foreign Seeds (% by weight) 0.5 All foreign seeds not specified in Types 1-7(b) or Type 8 that fall below the 2.0mm screen during the Screenings process OTHER CONTAMINANTS Max (count per half litre, unless otherwise stated) Smuts (entire load) Nil Includes Ball Smut, Gall Smut and other Smut species Ergot - Cereal (entire load) Nil Whole or pieces of Cereal Ergots Ergot - Ryegrass (length in cm) 2.0 Length of all pieces present aligned end on end Stored Grain insects & Pea Weevils - Live (entire load) Nil Whole or Dead. Includes Rutherglen bugs, ladybirds, grasshoppers/locusts, sitona weevils, wood bugs & pea weevil (dead only) Insects - Large, Dead or Alive 10 Live or Dead. Includes all species of aphid, mites & stored grain insects (dead only) Snails 2 Dead or alive 10 Live or Dead. Includes all species of aphid, mites & stored grain insects (dead only) Snails 2 Dead or alive 10 Live or Dead. Includes all species of aphid, mites & stored grain insects (dead only) Snails 2 Dead or alive 10 Live or Dead. Includes all species of aphid, mites & stored grain insects (dead only) Snails 2 Dead or alive 10 Live or Dead. Includes all species of aphid, mites & stored grain insects (dead only) Snails 2 Dead or alive 10 Live or Dead. Includes all species of aphid, mites & stored grain insects (dead only) Snails 2 Dead or alive 10 Live or Dead. Includes all species of aphid, mites & stored grain insects (dead only) Snails 10 Live or Dead. Includes all species of aphid, mites & stored grain insects (dead only) Snails 10 Live or Dead. Includes all species of aphid, mites & stored grain insects (dead only) Snails 10 Live or Dead. Includes all species of aphid, mites & stored grain insects (dead only) Snails 10 Live or Dead. Includes all species of a			Adzuki Beans, Broad Beans, Chickpeas, Colombus Grass, Corn (Maize), Cowpea, Faba Beans, Johnson Grass, Lentils, Lupin, Peas (Field), Medic Pods, Safflower, Soybean, Sunflower and any other seeds or pods greater than 5mm in diameter. Includes Onion Weed Pods regardless of size		
Small Foreign Seeds (% by weight) O.5 All foreign seeds not specified in Types 1-7(b) or Type 8 that fall below the 2.0mm screen during the Screenings process OTHER CONTAMINANTS Max (count per half litre, unless otherwise stated) Smuts (entire load) Nil Includes Ball Smut, Gall Smut and other Smut species Ergot - Cereal (entire load) Nil Whole or pieces of Cereal Ergots Ergot - Ryegrass (length in cm) 2.0 Length of all pieces present aligned end on end Stored Grain insects & Pea Weevils - Live (entire load) Insects - Large, Dead or Alive 3 Live or Dead. Includes Rutherglen bugs, ladybirds, grasshoppers/locusts, sitona weevils, wood bugs & pea weevil (dead only) Insects - Small, Dead or Alive 10 Live or Dead. Includes all species of aphid, mites & stored grain insects (dead only) Snails 2 Dead or alive Earth 3 Pieces of Earth, maximum 5mm in diameter Sand 50 Individual grains of sand Stones (g per 2.5L) 4.0 Maximum weight of all Stones retained above a 2.0mm screen per 2.5L Other Foreign Material (% by weight) Maximum Temperature (°C) 35 Maximum Temperature ex a grain dryer Objectionable Material (entire load) Nil Pickled grain or artificial colouring Odour (entire load) Nil Pickled grain or artificial colouring Odour (entire load) Nil Grain which has any commercially objectionable foreign odour due to tainting agents or improper storage causing mould, souring or musty odours Residues of any chemical compound not approved for Oats, used in contravention of the	Type 7 (b)	20	Oats (Sand), Rice, Rye (Cereal), Ryegrass on Stalk, Sorghum (Forage), Sorghum (Grain), Triticale, Turnip Weed Pods and any other weed seeds not specified in Types 1-7(a), Type 8,		
OTHER CONTAMINANTS Max (count per half litre, unless otherwise stated) Smuts (entire load) Ergot - Cereal (entire load) Stored Grain insects & Pea Weevils - Live (entire load) Insects - Large, Dead or Alive Insects - Small, Dead or Alive Earth 3 Live or Dead. Includes Rutherglen bugs, ladybirds, grasshoppers/locusts, sitona weevils, wood bugs & pea weevil (dead only) Insects - Small, Dead or Alive Earth 3 Pieces of Earth, maximum 5mm in diameter Sand Stones (g per 2.5L) Other Foreign Material (% by weight) Maximum Temperature (°C) Objectionable Material (entire load) Nil Pickled grain or artificial colouring Odour (entire load) Nil Pickled grain or attificial colouring or hemicals Not Approved for Oats Vive grain greets (even to the furty end) on the maximum of them to the more of the maximum of them contravention of the	Type 8	20	Oats (Black/Wild)		
OTHER CONTAMINANTS Max (count per half litre, unless otherwise stated) Smuts (entire load) Nil Includes Ball Smut, Gall Smut and other Smut species Ergot – Cereal (entire load) Nil Whole or pieces of Cereal Ergots Ergot – Ryegrass (length in cm) 2.0 Length of all pieces present aligned end on end Stored Grain insects & Pea Weevils – Live (entire load) Nil All life stages Insects – Large, Dead or Alive 3 Live or Dead. Includes Rutherglen bugs, ladybirds, grasshoppers/locusts, sitona weevils, wood bugs & pea weevil (dead only) Insects – Small, Dead or Alive 10 Live or Dead. Includes all species of aphid, mites & stored grain insects (dead only) Snails 2 Dead or alive Earth 3 Pieces of Earth, maximum 5 mm in diameter Stones (g per 2.5L) 4.0 Maximum weight of all Stones retained above a 2.0mm screen per 2.5L Other Foreign Material (% by weight) 0.1 Fine material (e.g., Soil, dust and minerals), pieces of snail shell (< half), pieces of stored grain insects	Small Foreign Seeds (% by weight)	0.5		that fall below the 2.0mm screen	
Smuts (entire load)NilIncludes Ball Smut, Gall Smut and other Smut speciesErgot - Cereal (entire load)NilWhole or pieces of Cereal ErgotsErgot - Ryegrass (length in cm)2.0Length of all pieces present aligned end on endStored Grain insects & Pea Weevils - Live (entire load)NilAll life stagesInsects - Large, Dead or Alive3Live or Dead. Includes Rutherglen bugs, ladybirds, grasshoppers/locusts, sitona weevils, wood bugs & pea weevil (dead only)Insects - Small, Dead or Alive10Live or Dead. Includes all species of aphid, mites & stored grain insects (dead only)Snails2Dead or aliveEarth3Pieces of Earth, maximum 5mm in diameterSand50Individual grains of sandStones (g per 2.5L)4.0Maximum weight of all Stones retained above a 2.0mm screen per 2.5LOther Foreign Material (% by weight)0.1Fine material (e.g., Soil, dust and minerals), pieces of snail shell (< half), pieces of stored grain insects	OTHER CONTAMINANTS Max (co	ount per half litre, unless			
Ergot - Cereal (entire load) Ergot - Ryegrass (length in cm) Stored Grain insects & Pea Weevils - Live (entire load) Insects - Large, Dead or Alive Insects - Small, Dead or Alive Smalls 2 Dead or alive Sand Stores (g per 2.5L) Other Foreign Material (% by weight) Maximum Temperature (°C) Objectionable Material (entire load) Nil Whole or pieces of Cereal Ergots Length of all pieces present aligned end on end All life stages Live or Dead. Includes Rutherglen bugs, ladybirds, grasshoppers/locusts, sitona weevils, wood bugs & pea weevil (dead only) Insects - Small, Dead or Alive 10 Live or Dead. Includes all species of aphid, mites & stored grain insects (dead only) Dead or alive 13 Pieces of Earth, maximum 5mm in diameter Sand 50 Individual grains of sand Stones (g per 2.5L) Other Foreign Material (% by weight) O.1 Fine material (e.g., Soil, dust and minerals), pieces of snail shell (< half), pieces of stored grain insects Maximum Temperature (°C) Objectionable Material (entire load) Nil Stick/Stubble, glass, concrete, or any other commercially unacceptable contaminant, smell or taste Odour (entire load) Nil Pickled grain or artificial colouring Odour (entire load) Nil Pickled grain or artificial colouring Orain which has any commercially objectionable foreign odour due to tainting agents or improper storage causing mould, souring or musty odours Residues of any chemical compound not approved for Oats, used in contravention of the		_			
Ergot – Ryegrass (length in cm) Stored Grain insects & Pea Weevils – Live (entire load) Insects – Large, Dead or Alive 3 Live or Dead. Includes Rutherglen bugs, ladybirds, grasshoppers/locusts, sitona weevils, wood bugs & pea weevil (dead only) Insects – Small, Dead or Alive 10 Live or Dead. Includes all species of aphid, mites & stored grain insects (dead only) Snails 2 Dead or alive Earth 3 Pieces of Earth, maximum 5mm in diameter Sand Stones (g per 2.5L) Other Foreign Material (% by weight) Weight) Maximum Temperature (°C) Objectionable Material (entire load) Nil Stick/Stubble, glass, concrete, or any other commercially unacceptable contaminant, smell or taste Odour (entire load) Nil Pickled grain or artificial colouring Grain which has any commercially objectionable foreign odour due to tainting agents or improper storage causing mould, souring or musty odours Residues of any chemical compound not approved for Oats, used in contravention of the		Nil			
Stored Grain insects & Pea Weevils – Live (entire load) Insects – Large, Dead or Alive 3 Live or Dead. Includes Rutherglen bugs, ladybirds, grasshoppers/locusts, sitona weevils, wood bugs & pea weevil (dead only) Insects – Small, Dead or Alive 10 Live or Dead. Includes all species of aphid, mites & stored grain insects (dead only) Snails 2 Dead or alive Earth 3 Pieces of Earth, maximum 5mm in diameter Sand Stones (g per 2.5L) Other Foreign Material (% by weight) Maximum Temperature (°C) Maximum Temperature (°C) Objectionable Material (entire load) Nil Stick/Stubble, glass, concrete, or any other commercially unacceptable contaminant, smell or taste Pickling Compounds (entire load) Nil Grain which has any commercially objectionable foreign odour due to tainting agents or improper storage causing mould, souring or musty odours Residues of any chemical compound not approved for Oats, used in contravention of the		2.0	Length of all pieces present aligned end on end		
Live or Dead. Includes Rutherglen bugs, ladybirds, grasshoppers/locusts, sitona weevils, wood bugs & pea weevil (dead only) Insects – Small, Dead or Alive	Stored Grain insects & Pea Weevils –	Nil			
Insects – Small, Dead or Alive Dead or alive Dead or alive Earth 3 Pieces of Earth, maximum 5mm in diameter Sand Stones (g per 2.5L) Other Foreign Material (% by weight) Maximum Temperature (°C) Objectionable Material (entire load) Pickled grain or artificial colouring Odour (entire load) Live or Dead. Includes all species of aphid, mites & stored grain insects (dead only) Dead or alive Dead or alive Pieces of Earth, maximum 5mm in diameter Sand Maximum 5mm in diameter Stones (g per 2.5L) Maximum weight of all Stones retained above a 2.0mm screen per 2.5L Fine material (e.g., Soil, dust and minerals), pieces of snail shell (< half), pieces of stored grain insects Maximum Temperature ex a grain dryer Stick/Stubble, glass, concrete, or any other commercially unacceptable contaminant, smell or taste Pickling Compounds (entire load) Nil Pickled grain or artificial colouring Grain which has any commercially objectionable foreign odour due to tainting agents or improper storage causing mould, souring or musty odours Chemicals Not Approved for Oats Residues of any chemical compound not approved for Oats, used in contravention of the		3		shoppers/locusts, sitona weevils,	
Snails Earth 3 Pieces of Earth, maximum 5mm in diameter Sand Stones (g per 2.5L) Other Foreign Material (% by weight) Maximum Temperature (°C) Objectionable Material (entire load) Pickling Compounds (entire load) Odour (entire load) Odour (entire load) Dead or alive Pieces of Earth, maximum 5mm in diameter Anaximum 5mm in diameter Maximum 5mm in diameter Maximum in diameter Anaximum 5mm in diameter Maximum weight of all Stones retained above a 2.0mm screen per 2.5L Fine material (e.g., Soil, dust and minerals), pieces of snail shell (< half), pieces of stored grain in sects Maximum temperature ex a grain dryer Stick/Stubble, glass, concrete, or any other commercially unacceptable contaminant, smell or taste Pickled grain or artificial colouring Odour (entire load) Nil Pickled grain or artificial colouring Grain which has any commercially objectionable foreign odour due to tainting agents or improper storage causing mould, souring or musty odours Chemicals Not Approved for Oats Residues of any chemical compound not approved for Oats, used in contravention of the	Insects – Small, Dead or Alive	10	Live or Dead. Includes all species of aphid, mites & stored s	grain insects (dead only)	
Earth Sand Stones (g per 2.5L) Other Foreign Material (% by weight) Maximum Temperature (°C) Objectionable Material (entire load) Pickling Compounds (entire load) Odour (entire load) Pieces of Earth, maximum 5mm in diameter Individual grains of sand Maximum weight of all Stones retained above a 2.0mm screen per 2.5L Fine material (e.g., Soil, dust and minerals), pieces of snail shell (< half), pieces of stored grain insects Maximum Temperature (°C) Stick/Stubble, glass, concrete, or any other commercially unacceptable contaminant, smell or taste Pickling Compounds (entire load) Nil Pickled grain or artificial colouring Grain which has any commercially objectionable foreign odour due to tainting agents or improper storage causing mould, souring or musty odours Chemicals Not Approved for Oats Residues of any chemical compound not approved for Oats, used in contravention of the	, , , , , , , , , , , , , , , , , , ,				
Sand Stones (g per 2.5L) Other Foreign Material (% by weight) Oliminatery Objectionable Material (entire load) Odour (entire load) Other Foreign Material Other Foreign Material (entire load) Odour (entire load) Til Maximum Temperature (oc) Til Maximum temperature ex a grain dryer Stick/Stubble, glass, concrete, or any other commercially unacceptable contaminant, smell or taste Pickling Compounds (entire load) Nil Pickled grain or artificial colouring Odour (entire load) Nil Grain which has any commercially objectionable foreign odour due to tainting agents or improper storage causing mould, souring or musty odours Chemicals Not Approved for Oats Til Residues of any chemical compound not approved for Oats, used in contravention of the					
Stones (g per 2.5L) Other Foreign Material (% by weight) Other Foreign Material (e.g., Soil, dust and minerals), pieces of snail shell (< half), pieces of stored grain insects Maximum temperature ex a grain dryer Stick/Stubble, glass, concrete, or any other commercially unacceptable contaminant, smell or taste Other Foreign Material (e.g., Soil, dust and minerals), pieces of snail shell (< half), pieces			,		
Other Foreign Material (% by weight) O.1 Fine material (e.g., Soil, dust and minerals), pieces of snail shell (< half), pieces of stored grain insects Maximum Temperature (°C) Objectionable Material (entire load) Nil Pickled grain or artificial colouring Odour (entire load) Nil Pickled grain or artificial colouring Odour (entire load) Nil Grain which has any commercially objectionable foreign odour due to tainting agents or improper storage causing mould, souring or musty odours Chemicals Not Approved for Oats Residues of any chemical compound not approved for Oats, used in contravention of the	Stones (g per 2.5L)		Maximum weight of all Stones retained above a 2.0mm screen per 2.5L		
Maximum Temperature (°C) Objectionable Material (entire load) Pickling Compounds (entire load) Odour (entire load) Odour (entire load) Chemicals Not Approved for Oats Maximum temperature ex a grain dryer Stick/Stubble, glass, concrete, or any other commercially unacceptable contaminant, smell or taste Pickled grain or artificial colouring Grain which has any commercially objectionable foreign odour due to tainting agents or improper storage causing mould, souring or musty odours Residues of any chemical compound not approved for Oats, used in contravention of the	Other Foreign Material (% by	0.1	Fine material (e.g., Soil, dust and minerals), pieces of snail shell (< half), pieces of stored grain		
Objectionable Material (entire load) Nil Stick/Stubble, glass, concrete, or any other commercially unacceptable contaminant, smell or taste Pickling Compounds (entire load) Nil Pickled grain or artificial colouring Grain which has any commercially objectionable foreign odour due to tainting agents or improper storage causing mould, souring or musty odours Chemicals Not Approved for Oats Residues of any chemical compound not approved for Oats, used in contravention of the		35			
Pickling Compounds (entire load) Nil Pickled grain or artificial colouring Odour (entire load) Nil Grain which has any commercially objectionable foreign odour due to tainting agents or improper storage causing mould, souring or musty odours Chemicals Not Approved for Oats Residues of any chemical compound not approved for Oats, used in contravention of the	*		Stick/Stubble, glass, concrete, or any other commercially unacceptable contaminant, smell		
Odour (entire load) Nil Grain which has any commercially objectionable foreign odour due to tainting agents or improper storage causing mould, souring or musty odours Chemicals Not Approved for Oats Residues of any chemical compound not approved for Oats, used in contravention of the	Pickling Compounds (entire load)	Nil			
Chemicals Not Approved for Oats Residues of any chemical compound not approved for Oats, used in contravention of the			Grain which has any commercially objectionable foreign odour due to tainting agents or		
		Nil	Residues of any chemical compound not approved for Oats, used in contravention of the		

Commodity: MIL	LING OATS No.1	Standard Reference No. (CSG-31
	gust 2021		21/22
PARAMETER	SPECIFICATION	COMMENT / VARIATION	
Varietal Purity Min (% by count)	95.0	Approved varieties only	
Moisture Max (%)	12.5		
Test Weight Min (kg/hl)	51.0		
Unmillable Material below the	10.0	All matter passing through a 2.0mm slotted screen	– 40 shakes in the direction of
screen Max (% by weight)	10.0	the slots	
Unmillable Material above the		Includes whiteheads, chaff, backbone, Wild Radish	pods, Milk Thistle pods,
screen Max (% by weight)	n/a	Skeleton Weed Flowers (Seed Heads) or other seedpod	s not otherwise listed.
screen wax (% by weight)		Excludes contaminants where tolerances already ex	xist
DEFECTIVE GRAIN Max (% b	y count, 200 grain san	nple, unless otherwise stated)	
Damaged Grains	2.0	Shot (entire load)	Nil
Stained Grains (includes Septoria)	5.0	Sprouted (entire load)	Nil
Stained Groats (entire load)	Nil	Front Damagad	1.0
(includes Septoria)	NII	Frost Damaged	1.0
Field Fungi (grains per half litre)	10	Severely Damaged (entire load)	Nil
Dry Green or Sappy	5.0	Insect Damaged	1.0
FOREIGN SEED CONTAMINA	ANTS Max (count of	seeds in total per half litre unless otherwise stated)	
Type 1 (Individual seed basis)		Colocynth, Jute, Long Headed Poppy, Mexican Poppy,	
Type I (Ilidividual seed basis)	5	Poppy, New Zealand Spinach, Parthenium Weed (Qld onl	ly)
	2 7/1	Castor Oil Plant, Coriander, Crow Garlic/Wild Garlic	
Type 2	Nil	Emex/Three Cornered Jack, Opium Poppy, Parthenium V	Weed (NSW/VIC/SA), Peanut seeds
		or pods, Ragweed, Rattlepods, Starburr, St. John's Wort Bathurst Burr, Bellvine, Branched Broomrape, Bulls He	od/Coltron/Cota Hood, Cona Tulin
Type 3 (a)	Nil	Cottonseed, Dodder, Noogoora Burr, Thornapple/False C	ad/Caltrop/Cats Head, Cape Tulip,
Type 3 (b)	4	Vetch (Blue/Tare), Vetch (Commercial)	astor On
Type 3 (c)	1 pod / 4 seeds	Heliotrope (Blue), Heliotrope (Common)	
, _} = 0 (e)		Bindweed (Field), Cutleaf Mignonette seeds , Damel, He	xham Scent (Hexham Scent is only
Type 4	10	acceptable if no tainting odour is present) or King Islan	d Melilot, Hoary Cress, Mintweed,
		Nightshades, Paddy Melon, Skeleton Weed, Variegated T	
Type 5	40	Knapweed (Creeping/Russian), Patterson's Curse/Salvati	ion Jane, Sesbania pea
Type 6	5	Saffron Thistle	
		Adzuki Beans, Broad Beans, Chickpeas, Colombus Grass,	
Type 7 (a)	1	Johnson Grass, Lentils, Lupin, Peas (Field), Medic Pods, any other seeds or pods greater than 5mm in diameter. In	
		of size	ciudes Offion Weed I ous regardless
		Barley, Bindweed (Australian), Bindweed (Black), Brome	Grass, Carrot Weed, Wheat, Durum,
Type 7 (b)	50	Oats (Sand), Rice, Rye (Cereal), Ryegrass on Stalk, Son	
Type / (b)	50	Triticale, Turnip Weed Pods and any other weed seeds no	ot specified in Types 1-7(a), Type 8,
		Unmillable above the screen or SFS	
Type 8	20	Oats (Black/Wild) All foreign seeds not specified in Types 1-7(b) or Type 8	O that fall balantha o one a second
Small Foreign Seeds (% by weight)	0.5	during the Screenings process	3 that fall below the 2.0mm screen
OTHER CONTAMINANTS Ma	v (count per half litre		
Smuts (entire load)	Nil	Includes Ball Smut, Gall Smut and other Smut spec	pios
Ergot – Cereal (entire load)	Nil	Whole or pieces of Cereal Ergots	cies
		Length of all pieces present aligned end on end	
Ergot – Ryegrass (length in cm) Stored Grain insects & Pea	2.0	Length of all pieces present aligned end off end	
Weevils – Live (entire load)	Nil	All life stages	
, ,		Includes Rutherglen bugs, ladybirds, grasshoppers/loc	ougts sitons waarils wood bugs %
Insects – Large, Dead or Alive	3	pea weevil (dead only)	custs, sitolia weeviis, wood bugs &
Insects – Small, Dead or Alive	10	Includes all species of aphid, mites & stored grain inse	oets (doad only)
Snails	2	Dead or alive	ects (dead only)
Earth		Pieces of Earth, maximum 5mm in diameter	
Sand	3	Individual grains of sand	
	50		mana ganaan nan a FI
Stones (g per 2.5L)	4.0	Maximum weight of all Stones retained above a 2.0	
Other Foreign Material (% by weight)	0.1	Fine material (e.g., Soil, dust and minerals), pieces stored grain insects	on shall shell (< nail), pieces of
Maximum Temperature (°C)	0.5		
	35	Maximum temperature ex a grain dryer	moially up a cont-l-1-
Objectionable Material (entire	Nil	Stick/Stubble, glass, concrete, or any other commercially unacceptable	
load)		contaminant, smell or taste	
Pickling Compounds (entire load)	Nil	Pickled grain or artificial colouring	
Odour (entire load)	Nil	Grain which has any commercially objectionable foreign odour due to tainting	
		agents or improper storage causing mould, souring	for musty odours
Chemicals Not Approved for	Nil	Residues of any chemical compound not approved	
Oats (entire load)	<u>I</u>	of the labelled instructions or chemicals in excess of	n me mkr

_		ATS No.1		CSG-32
	Augus	t 2021	Season: 2021/22	
PARAMETER		SPECIFICATION	COMMENT / VARIATION	
Varietal Purity Min (% by count) n/a		Approved varieties only		
Moisture Max (%)		12.5		
Test Weight Min (kg/hl)		48.0		
Unmillable Material below	w the	22.0	All matter passing through a 2.0mm slotted	screen – 40 shakes in the direction of
screen Max (% by weight)		20.0	the slots	·
Unmillable Material abov	ro tho		Includes whiteheads, chaff, backbone, Wild I	
screen Max (% by weight)	e the	n/a	Skeleton Weed Flowers (Seed Heads) or other se	
			Excludes contaminants where tolerances alre	eady exist
	x (% by	count, 200 grain san	nple, unless otherwise stated)	
Damaged Grains		n/a	Shot	n/a
Stained Grains (includes Sep	toria)	20.0	Sprouted (entire load)	Nil
Stained Groats (includes Sep	toria)	20.0	Frost Damaged	20.0
Field Fungi grains per half	litre)	30	Severely Damaged (count per half litre)	1.0
Dry Green or Sappy		n/a	Insect Damaged	5.0
	MINA		seeds in total per half litre unless otherwise sta	
			Colocynth, Jute, Long Headed Poppy, Mexican Po	oppy, Field Poppy, Horned Poppy, Wild
Type 1 (Individual seed basis)		5	Poppy, New Zealand Spinach, Parthenium Weed ((Qld only)
			Castor Oil Plant, Coriander, Crow Garlic/Wild Gar	
Type 2		Nil	Emex/Three Cornered Jack, Opium Poppy, Parthe	
			or pods, Ragweed, Rattlepods, Starburr, St. John's	s Wort
Type 3 (a)		Nil	Bathurst Burr, Bellvine, Branched Broomrape, Bu	
Type 3 (b)		4	Cottonseed, Dodder, Noogoora Burr, Thornapple/ Vetch (Blue/Tare), Vetch (Commercial)	Faise Castor Oil
Type 3 (c)		4 1 pod / 4 seeds	Heliotrope (Blue), Heliotrope (Common)	
1ype 3 (c)		1 pou / 4 seeus	Bindweed (Field), Cutleaf Mignonette seeds , Dam	nel Heyham Scent (Heyham Scent is only
Type 4		10	acceptable if no tainting odour is present) or King	Island Melilot, Hoary Cress, Mintweed.
-7F-1			Nightshades, Paddy Melon, Skeleton Weed, Varies	
Type 5		40	Knapweed (Creeping/Russian), Patterson's Curse,	
Type 6		10	Saffron Thistle	
Type 7 (a)		20	Adzuki Beans, Broad Beans, Chickpeas, Colombus Grass, Corn (Maize), Cowpea, Faba Beans, Johnson Grass, Lentils, Lupin, Peas (Field), Medic Pods, Safflower, Soybean, Sunflower and any other seeds or pods greater than 5mm in diameter. Includes Onion Weed Pods regardless of size	
Type 7 (b)		250	Barley, Bindweed (Australian), Bindweed (Black), Brome Grass, Carrot Weed, Wheat, Durum, Oats (Sand), Rice, Rye (Cereal), Ryegrass on Stalk, Sorghum (Forage), Sorghum (Grain), Triticale, Turnip Weed Pods and any other weed seeds not specified in Types 1-7(a),	
Type 8		100	Type 8, Unmillable above the screen or SFS Oats (Black/Wild)	
Small Foreign Seeds (% by weight	aht)		All foreign seeds not specified in Types 1-7(b) or T	ype 8 that fall below the 2.0mm screen
		3.0	during the Screenings process	
OTHER CONTAMINAN	TS Max			
Smuts (entire load)		Nil	Includes Ball Smut, Gall Smut and other Sm	ut species
Ergot – Cereal (entire load)		Nil	Whole or pieces of Cereal Ergots	
Ergot – Ryegrass (length in		2.0	Length of all pieces present aligned end on e	nd
Stored Grain Insects & Pea		Nil	All life stages	
Weevils – Live (entire load))	1411	e e	
Insects – Large, Dead or Al	ive	3	Includes Rutherglen bugs, ladybirds, grassho bugs & pea weevil (dead only)	
Insects – Small, Dead or Al	ive	10	Includes all species of aphid, mites & stored grain insects (dead only)	
Snails		3	Dead or alive	
Earth		3	Pieces of Earth, maximum 5mm in diameter	
Sand 50		Individual grains of sand		
Stones (g per 2.5L) 4.0 Maximum weight of all Stones retained above a 2.0mm screen		ve a 2.0mm screen per 2.5L		
Other Foreign Material (% l weight)	by	0.1	Fine material (e.g., Soil, dust and minerals), pieces of snail shell (< half), pieces of stored grain insects	
Maximum Temperature (°C) 35		Maximum temperature ex a grain dryer		
Objectionable Material (entire		Stick/Stubble, glass, concrete, or any other commercially unacceptable		
load) Nil				
Pickling Compounds (entire load) Nil		contaminant, smell or taste Pickled grain or artificial colouring		
	ioauj		Pickled grain or artificial colouring Grain which has any commercially objectionable foreign odour due to tainting	
Odour (entire load)	Odour (entire load) Nil Grain which has any commercially objectionable foreign odour due to tainting agents or improper storage causing mould, souring or musty odours			
Chamicals Not Approved for Pacific and Pac				
Oats (entire load)	1	Nil	of the labelled instructions or chemicals in excess of the MRL	

SECTION 4 VARIETAL CLASSIFICATION

4.1 Grade Varietal Purity Specifications

For Prime Milling Oats, where a load is delivered with a varietal mix that does not meet the minimum varietal purity specification (Prime Milling Oats 95%), its maximum classification can only be Feed grade.

For Milling Oats, where a load is delivered with a varietal mix that does not meet the minimum varietal purity specification (Milling Oats 95%), and its maximum classification can only be Feed grade.

4.2 Approved Varieties 2021/22

The Oats Variety list below details all of the varieties acceptable for delivery into Prime Milling, Milling or Feed grades for 2021/22.

Refer to the GIWA website at http://www.giwa.org.au/ and the relevant State Department of Agriculture website for quality evaluation and additional information relating to market requirements for Milling and Feed oat varieties.

Note that varieties listed below may be governed by Plant Breeders Rights legislation.

A. Prime Milling Oat Accredited Varieties 2021/22:

B. Milling Oats No.1 Grade Accredited Varieties 2021/22 – all Prime Milling Oat varieties plus:

Bannister	Bilby	Carrolup	Coomaloo
Echidna#	Hotham	Kojonup	Kowari
Mitika	Mortlock	Pallinup	Possum#
Wandering*	Williams	Yallara	

Note for varieties marked #:

- 1. Acceptable as Milling Oat in Eastern Australia only.
- 2. In Western Australia, these varieties are classified as Feed. They are not eligible for delivery into the OAT2 grade but may be retained on-farm or traded outside the bulk handling system

Note for variety marked *:

- 1. Generally, a separate grade/segregation applies.
- C. OAT2 Durack is eligible for delivery into Oat2 in Western Australia in 2021/22.

D. Feed Oats No.1 Grade Accredited Varieties 2021/22 – all Prime Milling and Milling Oat varieties plus any other varieties, including but not limited to:

Bandicoot*	Brusher*	Cooba*	Dalyup*
Drover*	Esk*	Eurabbie	Genie*
Glider*	Graza*	Graza 51*	Kangaroo*
Marloo*	Massif*	Moore*	Mulgara*
Needilup*	Nugene*	Numbat*	Outback*
Potoroo*	Quoll*	Swan*	Taipan*
Targa*	Toodyay*	Tungoo*	Vasse*
Volta*	Wallaroo*	Winjardie*	Wintaroo*
Yilgarn*			

Note *

1. In Western Australia, these Feed varieties are not eligible for delivery into the OAT2 grade but may be retained on-farm or traded outside the bulk handling system, unless specific arrangements have been agreed.

SECTION 5 METHODS & PROCEDURES

5.1 Introduction

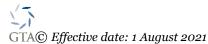
The following section details methods and procedures to be used for the assessment of various quality parameters as outlined in this Manual.

The methods outlined are either Reference Methods or Field Assessment Methods. Field Assessment Methods are included as a guide to industry where Reference Methods may not be able to be implemented. Note that Field Assessment Methods must equate to the Reference Method for the applicable test method.

In all instances of disputes, test results produced by trade-certified equipment take precedence over non-trade certified equipment and methods. Where the dispute involves only non trade-certified equipment or test methods, the reference method takes precedence over the field assessment method.

Depending on the test to be conducted, variations may exist due to equipment used.

Procedures outlined are a guide for industry. Industry is free to develop their own Operational Procedures for each test and activity based on their own circumstances. At all times industry use of apparatus outlined in this Standard must comply with the manufacturers' recommendations for occupational health and safety and training.



5.2 Sampling

5.2.1 Definitions

This is the standard procedure used to draw a sample of the commodity from a bulk unit tendered for delivery to enable tests to be conducted on the commodity for the purposes of determining its quality.

- A <u>primary sample</u> is an individual probed sample taken from the lot presented for sampling
- A <u>composite sample</u> is the combined primary samples taken from the lot to be sampled, and is representative of the entire lot
- A <u>sub sample</u> is the sample taken from the mixed composite sample for the purposes of conducting quality tests, and is representative of the entire lot

5.2.2 Scope

Oats is traded on the basis of quality tests conducted on lots of Oats presented for sale or delivery to end users. Obtaining representative samples is critical to ensuring test results reflect the true quality of these lots.

This procedure is applicable to all cereal grains, pulses and oilseeds.

5.2.3 Apparatus

- Manual sampling probe (double tube compartment probe, one inside the other, equipped with spiralled ports that open sequentially from bottom to top).
- Vacuum or pneumatic probe (an alternative to the manual sampling probe and consisting of a hand held or remotely controlled probe which retrieves grain through the use of a vacuum or other air movement system).
- Mixing bucket (including other associated equipment such as mini-auger suitable for mixing sample, optional).
- Sample dividing apparatus (optional).

5.2.4 Reagents

Not Applicable.

5.2.5 Procedure

Sample Collection guidelines for collecting a representative sample

- The surface of the grain should be fully exposed prior to sampling to allow for effective visual inspection. At this point, the load should be scanned for any defects or contaminants.
- The probe to be used should be of a sufficient length in order to obtain a sample from as close as possible to the bottom of truck.
- A primary sample must be drawn for assessment by thrusting the sampling probe as vertically and as deep as possible into the load.

- At least one probe must be taken from the front, middle and rear of each bulk unit.
- If more than one unit is delivered, samples must be drawn from each bulk unit as
 described above.
- If the bulk units are of visibly different quality, or if required at the Receival Agents discretion, different samples and grade classification may be undertaken for each separate bulk unit.
- If the declared varietal composition or paddock where the grain was grown is different for each unit tendered for delivery, or more than one variety is commingled in each delivery unit, then a separate assessment of each unit must be conducted.
- Each primary (probed) sample must consist of at least one litre of grain.
- A composite sample from each load tendered for delivery shall consist of the following minimum quantities and number of probes:

Load Size	Sample Size (minimum)
10 tonnes or less	3 litres
Over 10 tonnes up to 20 tonnes	4 litres
Over 20 tonnes up to 30 tonnes	5 litres
Over 30 tonnes up to 40 tonnes	6 litres
Over 40 tonnes up to 50 tonnes	7 litres
Over 50 tonnes up to 60 tonnes	8 litres
Over 60 tonnes up to 70 tonnes	9 litres
Over 70 tonnes up to 80 tonnes	10 litres

Note – in the above table the sample size reflects the number of probe samples. For example, 4 litres equates to 4 probe samples.

Sample Mixing

- The primary samples in each probe must be collected together and thoroughly mixed in a suitable container using a mechanical device where appropriate, to form the composite sample.
- Sub samples should be drawn from the composite sample either by hand or through the use of a suitable sample dividing apparatus.

Sample Analysis

- The sub sample should then be analysed for all of the quality parameters specified in these Standards or in the Receival Agent's agreement with the buyer concerned if different from these Standards.
- Results should be entered on the Receival Agents sample receipt.

5.2.6 References

Sampling of Wheat and other Grains - AACC Method 64-70A

5.3 Moisture Assessment of Cereals - Fan Forced Oven Reference Method

5.3.1 Definitions

This is the fan forced reference method specified in National Measurement Institute legislation to be used to determine the moisture content of grain samples as loss in weight when subjected to heating.

5.3.2 Scope

This is applicable to all cereals when being tested for moisture content under laboratory conditions.

5.3.3 Apparatus

- Laboratory Mill
- Forced Draft Oven capable of being maintained at 130°C +/- 1°C
- Aluminium moisture dishes, 50 55 by 15 20mm with tight fitting covers
- Desiccator
- Electronic balance capable of weighing up to 100g to 4 decimal places

5.3.4 Reagents

Not applicable

5.3.5 Procedure

- Grind a 30-40g whole grain sample in a suitable mill (Perten 3303, Tecator, Cemotec or similar). Sample to be "as is".
- Mix thoroughly and transfer 2 to 3g portions to each of 2 or more tared moisture dishes
- Cover and weight the dishes immediately
- Subtract tare weights and record weight of sample
- Clean mill between samples
- Uncover the dishes and place them in pre heated oven (130°C) and place covers under the dishes. Evenly distribute the dishes within the oven
- Close oven door and allow temperature to stabilise and then heat for exactly 60 minutes
- Remove the dishes, quickly replace the lids and place in the desiccator
- Weigh the dishes after they reach room temperature

• Determine loss in weight as moisture as per the following equation:

% Moisture =
$$\frac{\text{Wtp} - (\text{Wdry} - \text{Wdish})}{\text{Wtp}}$$
 X 100

Where

Wtp is the weight of the test portion before oven drying Wdry is the weight of the dish, lid and test portion after oven drying Wdish is the weight of the empty oven moisture dish and lid

Report result to the nearest 0.1%.

If duplicates differ by more than 0.2%, repeat the determination, otherwise, report the average of the duplicates.

5.3.6 References

- Moisture Air Oven Methods AACC Method 44-15.02
- NMI M 8 Pattern Approval Specifications for Protein Measuring Instruments for Grain
- NMI V10 Uniform Test Procedures for the Verification, Certification and In Service Inspection of Protein Instruments for Grain

5.4 Moisture Assessment of Cereals - Brabender Oven Reference Method

5.4.1 Definitions

This is the Brabender Oven reference method used to determine the moisture content of grain samples as loss in weight when subjected to heating.

5.4.2 Scope

This is applicable to all cereals when being tested for moisture content.

5.4.3 Apparatus

- Mill A low moisture loss mill must be used as significant levels of heat can be generated. The mill of choice is the Falling Number 3303 mill (a Wiley using a 20 mesh screen). The Falling Number Mill 3303 is used with the setting Wheat 0.
- Electronic balance accuracy = 0.001g (or better)
- Aluminium dishes these dishes must be kept clean and weigh 11.500 + 0.005g
- Vial with well sealing screw to lid. Currently a small yellow top polyethylene container with polypropylene lid is used. Samples must be prepared and used within 24hrs.

5.4.4 Reagents

Not Applicable

5.4.5 Procedure

- Grind approx 50g of sample in accordance with relevant mill manual. Mix sample well and replace into original sample vial tightly sealing the lid. Sample must be prepared and used on the same day or prepared on the evening before.
- Make sure the dishes are clean and are resting on a clean surface (wipe with tissue). Tare the first dish and also subsequent dishes used but note the weight before taring if weight varies from 11.500 or tare varies by +/- 0.010g from tare. Recheck weight of dish to ensure within 11.500 +/- 0.005g. Dishes must also be checked before and after the season to ensure they are correct.
- Weigh out accurately 10.000 +/- 0.001g of the ground sample into an Aluminium dish. Then shake dish to obtain an even layer of sample.
- Take the weighed samples and place into the oven which has been previously switched on and heated to 130 °C. Place the dishes in the oven noting the number of the dish and its position number (1 through 9). There are ten positions in the oven (the tenth place is taken up by an empty dish for calibration purposes).
- When the oven has been loaded note the time or set a countdown timer to 60 mins once the required temperature is reached. Usually for 130°C the oven takes 10 15 minutes to reach the required temperature.
- When one hour has elapsed, standardise the instrument by selecting the empty dish and placing 9g in weights in the small platform between the 3 prongs on the balance and adjust the scale to 10.0 with the standard swinging freely. Moisture can then be read off for each sample in turn.

 Read the samples in the dishes consecutively recording results in the relevant worksheet.

NOTE:

- When switching the oven on make sure that the Brabender oven is level (use bubble level).
- All results are a direct reading of % w/w water.
- The minimum heating time must be adhered to (1 hour) but heating over the hour will not affect the results (up to 2 hours).
- If only a few grams of sample are available see the manufacturers hand book for the technique to be adopted.
- The weight of Aluminium dishes is to be checked at 6 monthly intervals to ensure they are within 11.500 +/-0.005g. If they are underweight they are to be discarded and replacements purchased. Do not add weight to the dish i.e. solder etc as this will breakdown over time or fall off. If they are overweight they may be cleaned with warm water and neutral detergent. Under no circumstances use abrasive or corrosive chemicals as this will lead to the dish being underweight.

5.4.6 References

- Moisture Air Oven Methods AACC Method 44-15.02
- NMI M 8 Pattern Approval Specifications for Protein Measuring Instruments for Grain
- NMI V10 Uniform Test Procedures for the Verification, Certification and In Service Inspection of Protein Instruments for Grain

5.5 Moisture Assessment of Cereals - NIR

5.5.1 Definitions

This describes the NIR method for determination of moisture in cereal grains.

5.5.2 Scope

This procedure is applicable to all cereal grains.

5.5.3 Reagents

Not applicable.

5.5.4 Apparatus

NIR instrument approved for use for trade purposes under the conditions currently being developed by the National Measurement Institute.

5.5.5 Method

Sample to be "as is".

Individual manufacturer instructions and procedures should be followed for operation and maintenance of NIR instruments used to determine grain moisture.

Report result to the nearest 0.1%.

5.5.6 References

- NMI M 8 Pattern Approval Specifications for Protein Measuring Instruments for Grain
- NMI V10 Uniform Test Procedures for the Verification, Certification and In Service Inspection of Protein Instruments for Grain

1

5.6 Test Weight Assessment - Schopper Chondrometer Reference Method

5.6.1 Definitions

The Schopper Chondrometer is used for the measurement of Grain Density (Density is also known as "Bushel Weight", "Test Weight" or "Hectolitre Weight").

5.6.2 Scope

This method is applicable to all cereal grains.

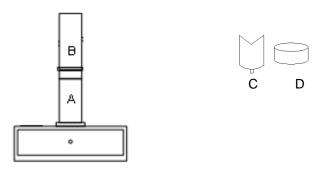
5.6.3 Apparatus

- 1L Schopper Calibrated Chondrometer
- 2 decimal place balance
- Plastic bowl

5.6.4 Reagents

Not applicable

5.6.5 Procedure



- Secure bottom half of cylinder A to base plate on the chondrometer box.
- Ensure the sliding divider C is in the slot on cylinder A.
- Place weight D on top of sliding divider.
- Secure top half of cylinder B to the bottom half A.
- Ensure the slider is closed and pour grain in the cylinder at a constant rate until full to the top.
- Pull the sliding divider out and the weight will move down, drawing the grain down with it (you will hear it moving down).
- Once the weight D is at the bottom, replace the sliding divider back in the slot.
- Carefully tip the cylinder upside down and tip out all the grain remaining above the divider. Make sure to catch the weight D as it drops down.

- Place a plastic container on the electric balance and tare to read zero.
- Remove the blade from the chondrometer and tip the measured litre of grain into the plastic container and weigh.
- The weight is in grams and needs to be multiplied by 0.1 (divided by 10) to obtain a density in kg/hl.
- Always undertake analysis in duplicate and average results.
- Report the result to one (1) decimal place.

5.6.6 References

Test Weight Per Bushel - AACC Method 55-10

National Measurement Institute General Certificate of Approval No 4/10/0A

5.7 Test Weight Assessment - Franklin Mark 11 Chondrometer Reference Method

5.7.1 Definitions

This is the Franklin Mark 11 Chondrometer reference method to determine the density of cereal grains (otherwise known as the Test Weight) expressed as kilograms per hectolitre.

5.7.2 Scope

This method is applicable to all cereal grains.

5.7.3 Apparatus

- Franklin Mark II Drop Weight Trade Certified chondrometer
- Pre filling Cup

5.7.4 Reagents

Not applicable.

5.7.5 Procedure

- Assemble the instrument together and place the calibration weight onto the top of the measuring cylinder.
- Place the measuring cylinder with weight on the hook at the end of the measuring beam.
- Calibrate the instrument by moving the sliding weight to the position corresponding to 40kg/hl on the measuring beam. The beam should balance equidistantly between the top and bottom of the square space at the other end of the beam.
- If the beam is not balanced, turn the calibration screw at the other end of the beam until the correct setting is achieved.
- Remove the calibration weight. The instrument is then calibrated.
- Insert the cutter bar into the bottom measuring cylinder, and place the drop weight on top of the cutter bar.
- Fit the top filling cylinder onto the measuring cylinder.
- Fill the pre filling cup with grain. Sample to be "as is".
- Steadily pour the grain from the pre filling cup with one hand into the top filling cylinder until it is full whilst holding both cylinders together.
- Withdraw the cutter bar in a single swift motion.
- Re-insert the cutter in the slit and push it through the grain with a single firm stroke.
- Remove the top filling cylinder from the measuring cylinder and discard the grain remaining above the cutter, while holding the cutter in place.
- Remove the cutter and suspend the measuring container from the measuring beam of the chondrometer.

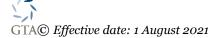
- Adjust the sliding weight on the beam until the instrument is balanced.
- Read the test weight of the graduated balance beam at the point indicated by the sliding weight and record the result in kilograms per hectolitre.
- Report the result to one (1) decimal place.

5.7.6 References

Test Weight Per Bushel - AACC Method 55-10

ISO7971-2

National Measurement Institute General Certificate of Approval No 4/10/0A



5.8 Test Weight Assessment - Kern 222 Chondrometer Reference Method

5.8.1 Definition

This is the Kern 222 Trade Certified Chondrometer reference method to determine the density of cereal grains (otherwise known as the test weight) expressed as kilograms per hectolitre.

5.8.2 Scope

This method is applicable to all cereal grains.

5.8.3 Apparatus

- Kern 222 Trade Certified Chondrometer with valid Regulation 13 certificate.
- Electronic balance 0.01g resolution.

5.8.4 Reagents

Not applicable

5.8.5 Procedure

- Assemble the measuring container with the grain cutter inserted in the slit. Place the brass piston on top of the cutter blade. Connect the filling hopper securely on the top of the measuring container.
- Fill the pre-filling cup with grain. Grain sample to be "as is".
- Empty the pre-filling cup out onto a large sample tray and manually remove any foreign material e.g. whiteheads, straw, barley, lupins, sticks stones etc.
- Pour the remaining grain from the sample tray back into the pre-filling cup. Ensure that the pre filler cup is filled up to or above the internal filling line/groove.
- Steadily pour the grain from the pre-filling cup into the filling hopper until the filling hopper is full.
- Grasp the measuring container firmly with one hand and with the other hand withdraw the cutter in a single swift motion.
- Re-insert the grain cutter in the slit and push it through the grain with a single firm stroke.
- Remove the filling hopper from the measuring container and discard the grain remaining above the cutter, while holding the cutter in place.
- Remove the cutter and return the base bucket to an upright position and then withdraw the cutter.
- Place the Steel Bowl onto the balance and press the T (Tare) button, ensure Zeros are displayed.
- Pour the grain from the bucket into the steel bowl.

- The weight in grams will appear on the display of the balance. This figure is referred to as the weight in grams per litre.
- All numerical results are to be written down to two decimal places.

5.8.6 References

ISO Method 7971-2

National Measurement Institute General Certificate of Approval No 4/10/0A

5.9 Unmillable Material Assessment - Reference Method

5.9.1 Definition

This is the reference method used to determine the percentage by weight of Unmillable Material above the Screen and Unmillable Material below the Screen (Screenings), including Small Foreign Seeds.

5.9.2 Scope

This method is applicable to Oats.

5.9.3 Apparatus

Agtator Shaking Device

Screens with the following specifications:

Oats - Screen 2.00mm with the following specifications:

- 300mm diameter discs x 0.9mm stainless steel, perforated with 12.7mm x 2.00mm slots, hit and miss on ends with 4.77mm end bar and 2.0mm side bar.
- Slot width as assessed by an Engineers Pin Gauge is to be 2.00 mm \pm 0.01 mm. Pin Gauge, being 2.01mm and 1.99, needs to have a valid Regulation 13 certificate.
- Compliance testing shall be undertaken by randomly selecting 74 slots and measuring using the above Gauge. 0 to 25 slots is an acceptable failure rate. Refer to separate procedure.

Analytical balance accurate to at least 0.01g

5.9.4 Reagents

Not applicable.

5.9.5 Procedure

- Obtain a certified half litre sample of grain. Sample to be "as is".
- Place the screen on top of the Agtator platform with the slots aligned toward the front of the Agtator. Ensure the screen is clean, smooth, dry and free of grain residues in the slots.
- Ensure the Agtator is set to perform 40 to and fro movements over a period of approximately 68 seconds.
- Pour the half litre of grain in one movement onto the screen surface. No additional movement or spreading of the sample over the screen is to occur.
- Turn on the Agtator and allow it to run until the 40 movements have been completed.
- Gently remove the screen and pan from the Agtator and detach the screen from the pan.
- Calculate Screenings percentage Weigh the contents of the pan on an appropriate top pan balance and calculate the percentage as follows:

Screenings by wt (%) = <u>Screenings Weight</u> X 100 Total Weight

 Calculate Small Foreign Seeds percentage - Separate any Small Foreign Seeds (SFS) as listed in the Definitions Section of these Standards from the Screenings fraction and weigh these separately.

> SFS by wt (%) = $\underline{SFS Weight}$ X 100 Total Weight

• Calculate Unmillable Material Above the Screen percentage - Separate any Unmillable Material Above the Screen (whiteheads with grains removed, chaff, backbone, Wild Radish pods, Milk Thistle pods, other Foreign Seed Pods not otherwise listed whether whole or in pieces and other light material) and weigh separately.

Unmillable Material Above the Screen (%) = $\frac{\text{Unmillable Weight}}{\text{Total Weight}}$ X 100

• Report all results to the nearest 0.1%.

5.9.6 References

No go gauge with Regulation 13 certificate.



5.10 Defective Grains Assessment – Reference Method

5.10.1 Definitions

This describes the method of assessment of deliveries of Oats for the various types of defective grains described in these Standards. These are defined as the following:

Count per 200 grains	Count per half litre Count per entire load			
Damaged Grains	Severely Damaged (Feed	Severely Damaged (Prime,		
	No.1 only)	Milling No.1 only)		
Dry Green or Sappy	Field Fungi	Smut		
Frost Damaged		Shot (Prime, Milling No.1 only)		
Insect Damaged		Sprouted		
Shot (Feed No.1 only)		Stained Groats (includes		
		Septoria)		
Stained Grains (includes				
Septoria)				

5.10.2 Scope

This method is applicable for all deliveries of Oats.

5.10.3 Apparatus

Oats Screens with the specifications as listed in 5.9.

Visual Recognition Standards Guide, with the following photographic standards being recognised by GTA:

 Visual Recognition Standards Guide for Grain Commodity Sampling and Assessment – Issued August 2021, GTA

A mechanism capable of holding/gathering 200 grains

5.10.4 Reagents

Not applicable

5.10.5 Method

- Sample to be "as is".
- For those defects with a tolerance based on the number of grains in a half litre sample, the entire half litre sample is to be assessed. Count the number of grains for the defect in question.
- For nil tolerance defects, the tolerance (rejection of the load) can apply if the defect is detected at any stage of the delivery or testing process, including in the truckload before sampling, in the probe sample, in the half litre sample or during discharge into the receival hopper after assessment.
- Following sieving, the grain remaining on the top screen should be examined under conditions of good lighting for a period of at least 30 seconds but no more than 60 seconds. If defective grains are found, the level of defect shall be determined using the following methods and unlimited time for assessment may occur:

- o A 200 grain tray, if available
- o By counting 200 grains
- o A suitable mechanism for obtaining 200 grains
- Instruments of magnification may be used to assist the determination of the level of visually defective grains present in the sample.
- If defective grains which have a tolerance based on % in a 200 grain sample are detected, the small sub sample should be drawn from grain remaining above the screen after the Unmillable Material assessment has been conducted. Obtain a representative 200 grain sub-sample from across the top of the screen.
- Each grain should be examined to determine if it is classified as defective. An individual kernel may only have one defect, being the defect type with the tightest tolerance in the standard.
- For those defect quality parameters where a tolerance exists on the Groat, it is recommended that a suitable number of Groats (representative of the sample) be examined to determine the presence of that defect.
- The defective grains percentage can be assessed with the assistance of the GTA Approved photographic standards (Visual Recognition Standards Guide) or Approved objective measurement instruments where appropriate.
- Report results as follows:

Percentage by count in 200 grains – nearest 1% Count per half litre – nearest whole number

5.10.6 References

Visual Recognition Standards Guide for Grain Commodity Sampling and Assessment – Issued August 2021, GTA

いい

5.11 Contaminants Assessment - Reference Method

5.11.1 Definitions

This describes the method of assessment of deliveries of Oats for the various types of Contaminants described in these Standards. The various contaminant types and their assessment methods are described in this method as follows:

Count per half litre	Length in cm per half litre	% by weight in half litre	Count per entire load	Weight in grams per 2.5 litres
All Weed Seeds except Type 2 & Type 3a, includes Foreign Seed Pods where specified	Ryegrass Ergot	Other Foreign Material	Cereal Ergot	Stones (total above the 2.0mm screen)
Earth		Small Foreign Seeds	Chemicals Not Approved for Oats or in Excess of the MRL	
Insects Large – Live or Dead		Unmillable Material Above the Screen*	Objectionable Material	
Insects Small – Live or Dead			Odour	
Sand			Pickling Compounds or Artificial Colouring	
Snails			Smut Stored Grain Insects and Pea Weevil - Live Type 2 weed seeds	
			Type 3(a) weed seeds	

^{*} May or may not include a contaminant

5.11.2 Scope

This method is applicable for all deliveries of Oats.

5.11.3 Apparatus

Oats Screen with the specifications as listed in 5.9

Analytical balance accurate to at least 0.01g

Visual Recognition Standards Guide with the following photographic standards being recognised by GTA:

- Visual Recognition Standards Guide for Grain Commodity Sampling and Assessment Issued August 2021, GTA
- Seed Impurities of Grain Identification Guide, 3rd Edition, GTA
- Insects of Stored Grain, A Pocket Reference, 2nd Edition, CSIRO

Mesh Screen (optional)

GTA© Effective date: 1 August 2021 Page 41 of 48

Ruler

5.11.4 Reagents

Not applicable.

5.11.5 Method

- Sample to be "as is".
- For contaminants with tolerances above zero, assessment is made on the half litre sample on grain above and below the screen after the Unmillable Material assessment has been conducted.
- For nil tolerance contaminants, the tolerance (rejection of the load) may apply if the
 contaminant is detected at any stage of the delivery or testing process, including in the
 truckload before sampling, in the probe sample, in the half litre sample or during
 discharge into the receival hopper after assessment.
- Following sieving, the grain remaining on the top and in the bottom screen should be examined under conditions of good lighting. There is no time restriction for this assessment. If contaminants are found, they shall be removed by hand and assessed in accordance with the tolerance prescribed in these Standards.
- If any Stones are found above the 2.00mm screen in the initial half litre sample, then a further four half litre samples should be taken. If the total weight of all Stones found in the combined 2.5L sample is above 4.0g, the load is to be rejected.
- Seed contaminants are to be assessed using the appropriate visual assessment method and in accordance with the tolerance prescribed in these Standards. Note that for Type 1 weed seeds, tolerances apply to individual seeds whereas for all other Types listed, tolerances are the total of all seeds in each Type.
- Small Foreign Seeds (SFS) are assessed in the bottom tray (catchpan). These may need to be physically removed from all non-SFS material in the bottom tray. Alternatively, to assist in separating SFS from non-SFS material in the bottom tray, a mesh screen may be used. Place the sample in the mesh screen over a white tray and gently shake. SFS tend to remain on top of the mesh screen. Physical hand separation of SFS may still be required using this method.
- Note that any seed pods detected must not be opened. Whole pods or part thereof are classified as Unmillable Material Above the Screen unless tolerances are specified in Foreign Seeds.
- Where depicted, other contaminants should be assessed using the GTA Approved photographic standards (VRSG). Where reference material is not available, other contaminants should be assessed by reference to the Definitions of those parameters.
- For assessment of Pickling Compounds, Chemicals not Approved for Oats or Chemicals in Excess of the MRL, it is recommended that all deliveries are accompanied by a signed declaration referring to its chemical status. Where the receiving agent believes that the visual appearance and/or odour of grain suggests that it has been treated with a non approved chemical, it is recommended that the grain is not received until the representative "as received" sample has been tested by an approved independent laboratory and the presence or absence of non approved chemicals ascertained.

• Report results as follows:

Count per half litre – nearest whole number Length in cm per half litre – nearest 0.1cm Percentage by wt in half litre – nearest 0.1% Weight in grams in 2.5 litres – nearest 0.1g

5.11.6 References

Visual Recognition Standards Guide for Grain Commodity Sampling and Assessment – Issued August 2021, GTA

Seed Impurities of Grain Identification Guide, 3rd Edition, GTA

Insects of Stored Grain, A Pocket Reference, 2nd Edition, CSIRO

Ute Guide Series, GRDC

5.12 Varietal Declaration Procedure

5.12.1 Definitions

This is the recommended procedure for determining the variety of the load presented for delivery.

5.12.2 Scope

This procedure is applicable to all Oat deliveries.

5.12.3 Apparatus

Not applicable.

5.12.4 Reagents

Not applicable.

5.12.5 Method

- For the purposes of the Receival Standards and delivery of grain, classification is dependent on the point of delivery. This means that the highest grade classification available to a variety depends on the region in which it is delivered and the segregation being available at the point of delivery.
- Driver declares the variety(s) in the load tendered for delivery. It is recommended that the grower sign a Declaration Form and provide this to the driver for provision to the Receival Agent. This Declaration Form should at a minimum contain the grower details and the variety(s) of the load.
- For Prime Milling or Milling Oats, if the declared varietal composition or paddock where the grain was grown is different for each unit tendered for delivery, or more than one variety is commingled in each delivery unit, then a separate assessment of each unit must be conducted.
- Note that depending on the varietal declaration and the procedures of the Receival Agent, a sample of the load may be taken and sent to a laboratory for assessment of the variety within the sample. In this instance sample is to be "as is".
- Report the variety as per the following procedure using the applicable code as defined by the Receival Agent.

Load is Declared as One Variety Only

- Where the load is declared as being of the one variety only, review the applicable maximum grade classification of that variety as per the Varietal Master List.
- Based on the quality results, Grade the load and record the declared variety.

Load is Declared as Multiple Varieties of the Same Grade Classification Status

Prime Milling Oat Varieties:

• Where the load is declared as being of more than the one variety, unless the Varietal Purity specifications of minimum 95% can be met, the load cannot be classified as a Prime Milling Oat grade. If the Varietal Purity specifications have been met for the

Prime Milling Oat Grade, it is recommended the Receival Agent implement some form of varietal purity testing.

• Based on the quality results, Grade the load and record the variety with the greatest percentage in the load (i.e., the variety that was nominated to meet the Varietal Purity specifications).

Milling Oat Varieties:

- Where the load is declared as being of more than the one variety, unless the Varietal Purity specifications of minimum 95% can be met, the load cannot be classified as a Milling Oat grade. If the Varietal Purity specifications have been met for the Milling Oat Grade, it is recommended the Receival Agent implement some form of varietal purity testing.
- Based on the quality results, Grade the load and record the variety with the greatest percentage in the load (i.e., the variety that was nominated to meet the Varietal Purity specifications).

Feed Oat Varieties:

- Based on the quality results, Grade the load and record the variety with the greatest percentage in the load.
- Where the load is declared as being of more than the one Feed Oats variety, the load can only be classified as a Feed grade.

Load is Declared as Multiple Varieties of Different Grade Classification Status

- Where the load is declared as containing one or more of a Prime Milling Oat and a Milling Oat variety, the load can only be classified as a Prime Milling Oat grade if the varietal purity minimum of 95% is met.
- Where the load is declared as containing one or more of a Prime Milling Oat and a Feed variety, the load can only be classified as a Prime Milling Oat grade if the varietal purity minimum of 95% is met.
- Where the load is declared as containing one or more of a Milling Oat and a Feed variety, the load can only be classified as a Milling Oat grade if the varietal purity minimum of 95% is met.
- Based on the quality results, Grade the load and record the variety with the greatest percentage in the load.

5.12.6 References

Varietal Master List

Declaration Form, if applicable

5.13 Screen Slot Size Compliance Procedure

5.13.1 Definitions

This is the recommended procedure for determining whether the screen slot size complies with the Standard and relevant legislation.

5.13.2 Scope

This procedure is applicable to all Oats deliveries and screens used for assessment purposes.

5.13.3 Apparatus

Engineers Pin Gauge ($GO/NO\ GO\ GAUGE$), 1.99mm and 2.01mm, with a valid Regulation 13 certificate – Oats

Checking template (if available)

Calibration Sticker

5.13.4 Reagents

Not applicable.

5.13.5 Method

- Compliance testing shall be undertaken by randomly selecting 74 slots and measuring using the above Gauge.
- Place screen or disc with the smooth surface up so that it sits horizontally.
- Examine the screen for any damage to the slots. If there is any damage affecting the accuracy of the slots or the screen immediately reject the screen.
- Ensure the screen is labelled with the correct slot/hole size, the commodity that is normally tested on the screen (wheat) and the screen identification number.
- For screen accuracy, place relevant checking template (testing 74 slots) centred as much as possible (use the handle as a guide) on top of screen and rotate so that all the holes line up. For discs place the disc on top of relevant checking template, rotate disc until all the holes line up then clamp with bulldog clips.
- Select the appropriate GO/NO GO GAUGE for the screen/disk to be tested.
- Hold the GO/NO GO GAUGE in the middle.
- Place an end of the GO/NO GO GAUGE on the middle of a slot which lines up with a slot on the template so that is perpendicular to the slot.
- Release the GO/NO GO GAUGE. Gauges are not to be pushed through slots.
 - If the GREEN (GO) end does not go through then the slot fails. Record this event and move on to the next slot.

- If the GREEN (GO) end does go through then the slot size is greater than the nominated size of the GREEN end. Proceed to test the slot with the RED (NO GO) end as follows:
 - If the RED (NO GO) end does not go through then the slot size is less than the nominated size of the RED end and greater than the nominated size of the Green End, hence the slot is within the accepted range and passes.
 - If the RED (NO GO) end does go through then the slot fails. Record this event and move on to the next slot.
- Proceed to test all 74 slots, recording each failure.
- o to 25 slots is an acceptable failure rate.
- If the screen meets the tolerances:
 - Record results on the equipment record
 - Affix the relevant calibration sticker to the side of the sieve (not the catch pan)

5.13.6 References

Not applicable.

いい

SECTION 6 REFERENCE MATERIALS

At the time of publishing this Manual, the following photographic Reference Material referred to in this Manual is considered by GTA to be suitable as an aid to classification of Oats.

Industry should be aware that all such material is controlled by the author of that material and appropriate copies of that material can be obtained from the author.

The method of printing, copying, storing, using or otherwise obtaining such Reference Material may impact on the appearance of its content. This may impact on the classification of Oats. Industry should note the method of publication of the material by the author and other relevant information such as version number to ensure they have the appropriate version.

Name of Material	Material Type	Author	Version Number	Applicable Dates
Defective Grains				
Visual Recognition Standards	Hardcopy booklet	GTA	n/a	Issued
Guide for Grain Commodity				August
Sampling and Assessment				2021
Contaminants				
Grain Quality Winter Grain Crops:	Hardcopy booklet	GRDC	n/a	n/a
The Ute Guide				
Weeds: The Ute Guide	Hardcopy booklet	GRDC	Various	n/a
			editions	,
Insects of Stored Grain, A Pocket	Hardcopy booklet	CSIRO	2 nd Edition	2007
Reference				
Seed Impurities of Grain	Hardcopy booklet	GTA	3 rd Edition	n/a
Identification Guide				

